# Simple but accurate periodic solutions for the nonlinear pendulum equation

Fábio M. S. Lima<sup>\*1</sup>

<sup>1</sup>Universidade de Brasilia, Instituto de Fisica, Brasilia, DF, Brasil

Received on July 08, 2018; Revised on July 18, 2018; Accepted on July 23, 2018.

Despite its elementary structure, the simple pendulum oscillations are described by a nonlinear differential equation whose exact solution for the angular displacement from vertical as a function of time cannot be expressed in terms of an elementary function, so either a numerical treatment or some analytical approximation is ultimately demanded. Such solutions have been thoroughly investigated due to the abundance of distinct pendular systems in nature and, more recently, due to the availability of automatic data acquisition systems in undergraduate laboratories. However, it is well-known that numerical solutions to differential equations usually loose accuracy (due to accumulation of roundoff errors) and polynomial approximations diverge after long time intervals. In this work, I take a few terms of the Fourier series expansion of the elliptic function sn(u; k) as a source of accurate *periodic* solutions for the pendulum equation. Interestingly, these approximations remain accurate for arbitrarily long time intervals, even for large amplitudes, which shows its adequacy for the analysis of experimental data gathered in classical mechanics classes.

Keywords: Simple pendulum, Nonlinear oscillations, Fourier series, Jacobi elliptic functions.

"For the simple pendulum does not naturally provide an accurate and equal measure of time, since its wider motions are observed to be slower than its narrower motions."

C. Huygens, Horologium oscillatorium (1673)

# 1. Introduction

The simple pendulum is a prototype for the study of nonlinear systems and their stability 1. In fact, pendular oscillations arise in distinct fields of physical science and technology, e.g. acoustic vibrations [2], molecular oscillations [3], optically torqued nanorods [4], Josephson superconducting junctions [3, 5], elliptic filters in electronics 6, gravitational lensing 7, smetic C liquid crystals [8], advanced field theory [9], oscillations of buildings in earthquakes [10], etc. In the small-angle regime, the approximation  $\sin \theta \approx \theta$  works and the equation of motion can be linearized, becoming solvable in terms of a sinusoidal function of time. Beyond this regime, the nonlinear nature of the pendulum motion becomes apparent: (i) the period increases with the amplitude; and (ii) the function  $\theta(t)$  departs more and more from a harmonic behavior. In the nonlinear regime, the simplicity of the sinusoidal solution is lost and the equation of motion becomes unsolvable in terms of elementary functions, so either a direct numerical solution or some analytical approximation is demanded. However, numerical solutions for the pendulum equation loose accuracy

for long time intervals due to the accumulation of roundoff errors (inherent to numerical routines) [11], whereas polynomial approximations (including truncated Taylor series) have an intrinsic defect, namely the divergence for very long time intervals, as follows from the fact that  $\lim_{t\to\infty} \mathcal{P}_n(t) = \pm \infty$  for any polynomial with degree n > 0. Here in this work, I show how these limitations can be circumvented by taking a few terms of the Fourier series expansion of the elliptic function  $\operatorname{sn}(u;k)$  as the basis to build a simple *periodic* approximation for  $\theta(t)$ which is accurate for all t > 0, even for amplitudes near  $\pi$  rad.

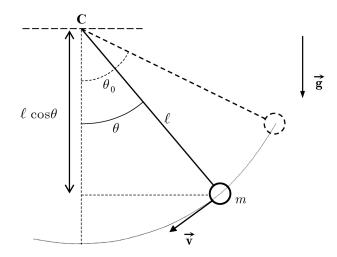
### 2. Equation of motion and exact solution

A simple pendulum consists of a small bob of mass m suspended by a weightless, thin rigid rod of length  $\ell$  fixed at the upper end and free to rotate around the suspension point C, as indicated in Fig. 1. Its oscillatory motion can be studied by applying Newton's second law of motion for rotations, which, in the absence of dissipative forces and taking the counterclockwise direction of motion as positive, reads

$$-mg\ell\sin\theta = I\theta,\qquad(1)$$

<sup>\*</sup> Correspondence email address: fabio@fis.unb.br

Copyright by Sociedade Brasileira de Física. Printed in Brazil.



**Figure 1:** The simple pendulum motion. At t = 0, it is released at rest from a position that forms an angle  $0 < \theta_0 < \pi$  rad with the vertical, then passing by an angle  $\theta$ , for some 0 < t < T/4, with a scalar velocity  $v = \ell \dot{\theta}$ .

where g is the local acceleration of gravity and  $I = m \ell^2$ is the pendulum's moment of inertia. This simplifies to the *nonlinear pendulum equation* [12], Sec. 4.4]:

$$\ddot{\theta} + \omega^2 \,\sin\theta = 0\,,\tag{2}$$

where  $\omega \equiv \sqrt{g/\ell}$ .

In the *small-angle* regime  $|\theta| \ll \pi/2$  rad the approximation  $\sin \theta \approx \theta$  works, which linearizes Eq. (2) to  $\ddot{\theta} + \omega^2 \theta = 0$ . For the usual initial conditions  $\theta(0) = \theta_0$  and  $\dot{\theta}(0) = 0$ , the solution is [12], Sec. 3.2]

$$\theta(t) = \theta_0 \, \cos\left(\omega t\right),\tag{3}$$

which reveals a simple harmonic motion whose period is  $T_0 = 2\pi/\omega = 2\pi\sqrt{\ell/g}$ . As shown in Ref. [13], this formula is accurate to less than 0.5% for amplitudes below 10°. Then, in the small-angle regime the period is practically independent of amplitude  $\theta_0$  (isochronism).

Beyond this regime, one should retake the nonlinear differential equation in Eq. (2). Alternatively, an expression for the inverse function  $t(\theta)$  can be derived for any  $0 < \theta_0 < \pi$  rad from the conservation of mechanical energy, without a deeper discussion on differential equations [12–14]. On taking the zero level of the potential energy at the lowest point, one finds [13]

$$m g \ell (1 - \cos \theta_0) = \frac{1}{2} m \ell^2 \dot{\theta}^2 + m g \ell (1 - \cos \theta).$$
 (4)

On isolating  $\dot{\theta}$ , one has

$$\dot{\theta} = \pm \sqrt{\frac{2g}{\ell} \left(\cos\theta - \cos\theta_0\right)} ,$$
 (5)

where the '+' sign is for the counterclockwise motion and the '-' sign is for the clockwise one. The integration

Revista Brasileira de Ensino de Física, vol. 41, nº 1, e20180202, 2019

from  $\theta_0$  to any  $\theta(t)$  with  $0 < t \le T/2$  (hence using the '-' sign) yields

$$t = \frac{1}{\sqrt{2} \omega} \int_{\theta}^{\theta_0} \frac{1}{\sqrt{\cos\beta - \cos\theta_0}} \, d\beta \,. \tag{6}$$

This improper integral becomes a proper one making  $\cos \beta = 1 - 2 \sin^2(\beta/2)$ , followed by the substitution  $\sin (\beta/2) = k \sin \phi$ , where  $k \equiv \sin(\theta_0/2)$ . This yields

$$t = \frac{1}{\omega} \int_{\varphi}^{\pi/2} \frac{1}{\sqrt{1 - k^2 \sin^2 \phi}} \, d\phi = \frac{K(k) - u(\varphi; k)}{\omega} \,, \quad (7)$$

where  $\sin \varphi = \sin (\theta/2)/k$ ,

$$K(k) \equiv \int_0^{\pi/2} \frac{1}{\sqrt{1 - k^2 \sin^2 \phi}} \, d\phi$$
 (8)

is the complete elliptic integral of the first kind, and

$$u(\varphi;k) \equiv \int_0^{\varphi} \frac{1}{\sqrt{1-k^2 \sin^2 \phi}} \, d\phi \tag{9}$$

is the incomplete one [15]. The parameter k is the elliptic modulus and  $\varphi = \arcsin[\sin(\theta/2)/k]$  is the amplitude of  $u(\varphi; k)$ . Though these integrals cannot be expressed in a closed-form in terms of elementary functions only [16], a formula for the exact pendulum period T can be derived by taking t = T/4 and  $\varphi = 0$  in Eq. (7), which corresponds to  $\theta(T/4) = 0$ . This yields

$$T = \frac{4}{\omega} \int_0^{\pi/2} \frac{1}{\sqrt{1 - k^2 \sin^2 \phi}} \, d\phi = \frac{4}{\omega} K(k)$$
$$= \frac{2}{\pi} T_0 K(k), \quad 0 < k < 1.$$
(10)

The computation of the exact period T then demands the numerical evaluation of K(k), which is usually done via numerical integration or some recursive iterations in a computer 6. Alternatively, one can use some of the practical approximate formulae available in literature (see, e.g., Refs. 17–20). Anyway, Eq. (10) shows that the pendulum period *increases* from  $T_0$  to infinity as the amplitude  $\theta_0$  goes from 0 to  $\pi$ , as expected since the top vertical position  $\theta_0 = \pi$  is a point of (unstable) equilibrium 14. This increase of T with  $\theta_0$  makes the harmonic solution in Eq. (3) inappropriate for large-angle oscillations.

Though the exact solution of Eq. (2), for any  $0 < \theta_0 < \pi$  rad, cannot be expressed as a finite combination of elementary functions, it can be written in terms of elliptic functions, as proved independently by Abel and Jacobi in 1827 [21,22]. For a given  $k, k^2 < 1$ , the three basic Jacobi elliptic functions are defined as inverses of the elliptic integral  $u(\varphi; k)$  [15]:

$$sn(u; k) \equiv \sin \varphi,$$
  

$$cn(u; k) \equiv \cos \varphi,$$
  

$$dn(u; k) \equiv \sqrt{1 - k^2 \sin^2 \varphi}.$$
(11)

Lima

For real values of u, these functions are *smooth* and periodic [23]. From Eq. (9), it promptly follows that  $\frac{du}{d\varphi} = \frac{1}{\operatorname{dn}(u;k)}$ , which allows us to apply the chain rule to get the derivatives of the above functions with respect to u. The results are [11,15]:

$$\begin{aligned} \mathrm{sn}' &= \mathrm{cn}(u;k) \, \mathrm{dn}(u;k) \,, \\ \mathrm{cn}' &= -\mathrm{sn}(u;k) \, \mathrm{dn}(u;k) \,, \\ \mathrm{dn}' &= -k^2 \, \mathrm{sn}(u;k) \, \mathrm{cn}(u;k) \,. \end{aligned}$$

With these derivatives in hands, it is easy to show that [11]

$$\operatorname{sn}'' = 2 k^2 \operatorname{sn}^3 - (1+k^2) \operatorname{sn}.$$
 (13)

The connection with the pendulum equation arises by making the change of variables  $z = \sin \varphi = \frac{\sin(\theta/2)}{k}$  directly in Eq. (2), which yields

$$\ddot{z} + \omega^2 \left[ \left( 1 + k^2 \right) z - 2 \, k^2 \, z^3 \right] = 0 \,. \tag{14}$$

A comparison of Eqs. (13) and (14) promptly leads to the general solution [14, 17]:

$$z(t) = C \operatorname{sn} \left(\omega t + \varphi_0; k\right). \tag{15}$$

For the initial conditions adopted in Eq. (3), which now read z(0) = 1 and  $\dot{z}(0) = 0$ , one finds C = 1 and  $\varphi_0 = K(k)$ , so  $z(t) = \operatorname{sn}(\omega t + K(k); k)$ . The exact solution  $\theta(t)$  then reads:

$$\theta(t) = 2 \arcsin[k \sin(\omega t + K; k)], \qquad (16)$$

where, for simplicity, K denotes K(k), as will be done hereafter.

## 3. Periodic approximate solutions

In order to overcome the disadvantages of numerical solutions and polynomial approximations in describing the pendulum motion, let us restrict ourselves to *periodic analytical approximations* only. As a first approximation of this kind, I modify the small-angle solution in Eq. (3) to

$$\tilde{\theta}(t) = \theta_0 \, \cos\left(\frac{2\pi}{T} t\right),$$
(17)

where T is the exact pendulum period, as given in Eq. (10). This approximation is slightly better than a naive cosine approximation I did propose a decade ago [17, Eq. (16)]. There in that work, I did show that such harmonic approximation is practically indistinguishable from the exact solution  $\theta(t)$  for amplitudes below  $\pi/4$  rad, deviating significantly from it only for amplitudes above  $\pi/2$  rad. This 'loss of harmonicity' has been confirmed by numerical Fourier analysis in a very recent work [24].

On searching for better periodic approximations, I have noted that the elliptic function sn(u; k) which composes the exact solution established in Eq. (16), is a

continuous, periodic function for real values of u, with period 4 K [16, 23], so it satisfies the Dirichlet's conditions for convergence, being natural to investigate its *Fourier series* expansion. On making  $u = 2 K x/\pi$  in the odd function  $\operatorname{sn}(u; k)$ , one gets  $\operatorname{sn}(2 K x/\pi; k)$ , an odd function with period  $2\pi$  to which the Fourier sine-series

$$\sum_{n=1}^{\infty} b_n \sin\left(n\,x\right),\tag{18}$$

with Fourier coefficients

$$b_n = \frac{1}{\pi} \int_{-\pi}^{+\pi} \operatorname{sn}(u(x); k) \sin(nx) dx$$
  
=  $\frac{1}{i\pi} \int_{-\pi}^{+\pi} \operatorname{sn}(u(x); k) e^{inx} dx$ , (19)

converges for all real values of x. This last integral can be solved analytically using a contour integral in the complex plane, as shown in Ref. [25]. The main steps of this procedure are shown in the Appendix. The final result is:

$$\operatorname{sn}(u;k) = \frac{2\pi}{kK} \sum_{n=1}^{\infty} \frac{q^{n-1/2}}{1-q^{2n-1}} \sin\left(\frac{\left(n-\frac{1}{2}\right)\pi}{K}u\right), \quad (20)$$

where  $q = e^{-\pi K'/K}$  and  $K' \equiv K(k') = K(\sqrt{1-k^2})$ . The fast convergence of this Fourier series suggests that its truncation

$$\operatorname{sn}_{N}(u;k) \equiv \sum_{n=1}^{N} b_{2n-1} \sin\left(\frac{\left(n-\frac{1}{2}\right)\pi}{K}u\right)$$
 (21)

to a few terms  $N \ge 1$  can approximate  $\operatorname{sn}(u; k)$  accurately enough for

$$\widehat{\theta}(t) = 2 \arcsin\left[k \operatorname{sn}_N(\omega t + K; k)\right]$$
 (22)

to be a good approximation for the exact solution  $\theta(t)$ . In the next section, this possibility will be investigated.

## 4. Results and discussions

Let us check the effectiveness of the above periodic approximations in representing the exact solution  $\theta(t)$  established in Eq. (16). A general feature can be anticipated: the maximum error for the Fourier-based approximation always occurs at the extremes t = 0 and t = T. This occurs because

$$\widehat{\theta}(0) = \widehat{\theta}(T) = 2 \arcsin[k \operatorname{sn}_{N}(K;k)] \\ = 2 \arcsin\left(\frac{2\pi}{K} \sum_{n=1}^{N} (-1)^{n-1} \frac{q^{n-1/2}}{1-q^{2n-1}}\right) \neq \theta_{0} \quad (23)$$

for any finite  $N \geq 1$  and  $0 < \theta_0 < \pi$  rad. However, when  $N \to \infty$  the above sum becomes  $\sum_{n=1}^{\infty} (-1)^{n-1} \frac{q^{n-1/2}}{1-q^{2n-1}} = kK/(2\pi)$ , as follows by taking u = K in Eq. (20), so

 $\lim_{N\to\infty} \hat{\theta}(0) = 2 \arcsin(k) = 2 \arcsin[\sin(\theta_0/2)] = \theta_0$ , as expected. Note that the harmonic approximation, Eq. (17), yields the exact result at the extremes:  $\tilde{\theta}(0) = \tilde{\theta}(T) = \theta_0$ .

For a not-so-large amplitude such as  $\theta_0 = \pi/3$  rad, the exact solution  $\theta(t)$  (black, solid curve), the harmonic approximation (red, dotted curve), our Eq. (17), and the Fourier-based approximation (blue, dashed curve), our Eq. (22), are plotted in Fig. 2. As may be seen, both approximations work well, the harmonic one (relative error < 1%) being somewhat better than the Fourier-based approximation taken with *just one term*, whose relative error reaches 2%. However, the harmonic approximation is much poorer than the Fourier one with N = 2 (not included in Fig. 2), whose maximum relative error is only 0.04%.

For  $\theta_0 = \pi/2$  rad, which is the largest amplitude for smooth oscillations of a pendulum sustained by a flexible

wire, the results are shown in Fig. 3. As seen in the upper panel, the harmonic approximation  $\tilde{\theta}(t)$  seems to remain accurate, but the error graph in the lower panel reveals a maximum relative error of 2.3%, much larger than 0.2% obtained with N = 2 in the Fourier-based approximation.

For larger amplitudes, a rigid rod is demanded for producing smooth oscillations and the loss of harmonicity is more striking.<sup>1</sup> For instance, for  $\theta_0 = \frac{4}{5}\pi$  rad, the harmonic approximation is highly inaccurate, whereas the Fourier-based approximation with N = 3 is accurate to a 0.6% level. Even for amplitudes as large as  $\theta_0 = \frac{7}{8}\pi$  rad (i.e., 157.5°), as shown in Fig. 4, the Fourier approximation with N = 4 presents a maximum relative

<sup>1</sup>When the mass of the rod is not negligible in comparison to the mass of the bob one has a *physical pendulum*, for which both the length (i.e., the distance between the center of mass and the suspension point) and the moment of inertia in Eq. (1) must be reconsidered. See Ex. 11.2 of Ref. [12].

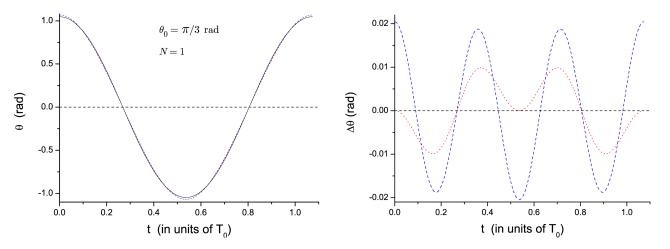
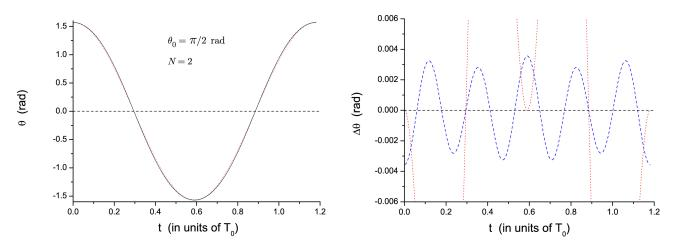
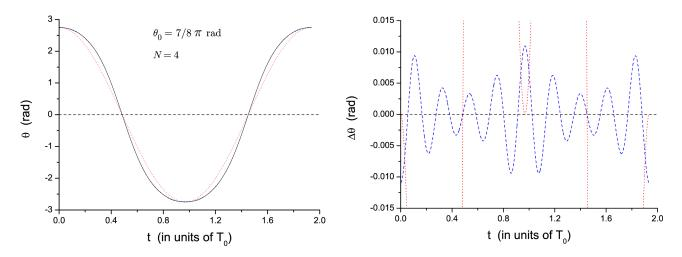


Figure 2: Periodic approximations for the exact solution  $\theta(t)$  of the pendulum equation, for  $\theta_0 = \pi/3$  rad. Upper panel: the solid curve (black) is for the exact solution, Eq. (16); the dotted curve (red) is for the harmonic approximation  $\tilde{\theta}(t)$ , Eq. (17); and the dashed curve (blue) is for the Fourier-based approximation  $\hat{\theta}(t)$ , our Eq. (22), with N = 1 only. Note that the solid and dotted curves are almost indistinguishable, whereas the dashed (blue) curve departs somewhat from that set. Lower panel: deviations from  $\theta(t)$  with  $\tilde{\theta}(t)$  (dotted curve) and  $\hat{\theta}(t)$  (dashed curve).



**Figure 3:** The same of the previous figure, for  $\theta_0 = \pi/2$  rad. The Fourier approximation was taken with N = 2. On the left panel, the solid and dashed curves are practically indistinguishable, but the dotted (red) curve already departs from them.

Lima



**Figure 4:** The same of the previous figures, for  $\theta_0 = \frac{7}{8}\pi$  rad. The Fourier approximation was taken with N = 4. Again, the solid and dashed curves are practically indistinguishable, whereas the dotted (red) curve departs much from them.

error of only 0.4%. Even for very large amplitudes such as  $\theta_0 = 0.95 \pi \text{ rad}$  (i.e., 171°), the Fourier approximation with N = 6 attains a 0.3% accuracy.

## 5. Conclusion

In this note, periodic analytical approximations for the exact solution of the pendulum equation of motion are proposed. As a first approximate solution, I have modified the *harmonic* approximation proposed in Ref. [17], which resulted in an accurate approximation for amplitudes up to  $\pi/3$  rad. However, due to the unavoidable loss of harmonicity with the increase of amplitude, the harmonic approximation soon becomes poor. In fact, for amplitudes above  $\pi/2$  rad, which are of interest for some experiments [4, 8, 26-28], the deviations are significant, as shown in Fig. 3. Then, I have found it natural to take the periodicity of the exact solution into account to derive an analytical Fourier series expansion, giving continuity to a numerical treatment I have developed (with co-authors) in a very recent work [24]. This task revealed many complexities due to the inverse sine function present in the exact solution, our Eq. (16), so I decided to expand only the (periodic) Jacobi elliptic function  $\operatorname{sn}(u;k)$ , rather than the whole function  $\theta(t)$ . The truncation of this series to only a few terms has revealed itself as a good approximation technique, yielding relative errors smaller than 0.4% even for amplitudes as large as  $\frac{7}{8}\pi$  rad with four terms only, as shown in Fig. 4. A previous treatment of this sort is not found in the literature and the advantages of the periodic approximate formulae derived here are certainly their simplicity and accuracy, which makes them useful for analysing large-amplitude oscillations in experiments, working well for arbitrarily long time intervals. This kind of periodic approximations may be of general interest for science and engineering applications in which the natural modes of oscillatory structures must be determined accurately, e.g. avoiding dangerous resonances of buildings in earthquakes [10]. In most real oscillatory systems the inclusion of dissipative effects (e.g., friction and air resistance) is necessary for a more realistic modelling, so the extension of the approach put forward here to dissipative pendular systems is left as a suggestion to the more interested readers.

## Acknowledgments

The author wishes to thank M. R. Javier for checking computationally all results in this work.

## Supplementary material

The following online material is available for this article: Appendix

#### References

- G. Nicolis, Introduction to nonlinear science (Cambridge University Press, Cambridge, 1995).
- [2] P. Amore and A. Aranda, J. Sound Vib. 283, 1115 (2005).
- [3] G.L. Baker and J.A. Blackburn, *The pendulum: a case study in physics* (Oxford, New York, 2005).
- [4] W.A. Shelton, K.D. Bonin and T.G. Walker, Phys. Rev. E 71, 036204 (2005).
- [5] A. Marchenkov, R.W. Simmonds, A. Loshak, J.C. Davis and R.E. Packard, Phys. Rev. B 61, 4196 (2000).
- [6] J.A. Crawford, Text U11610, available in http:// www.am1.us/wp-content/Protected\_Papers/ U11610\_ Pendulums\_and\_Elliptic\_Integrals\_new.pdf
- [7] P. Amore, M. Cervantes, A. de Pace and F.M. Fernández, Phys. Rev. D 75, 083005 (2007).
- [8] G.J. Barclay and I.W. Stewart, J. Phys. A 33, 4599 (2000).
- [9] V.E. Grishin and V.K. Fedyanin, Theor. Math. Phys. 59, 609 (1984).

- [10] A.C. Lazer and P.J. McKenna, SIAM Rev. 32, 537 (1990).
- [11] T.H. Fay, Int. J. Math. Educ. Sci. Technol. 34, 527 (2003).
- [12] S.T. Thornton and J.B. Marion, Classical Dynamics of Particles and Systems (Brooks/Cole, New York, 2004), 5th ed.
- [13] F.M.S. Lima and P. Arun, Am. J. Phys. 74, 892 (2006).
- [14] F.M.S. Lima, Am. J. Phys. 78, 1146 (2010).
- [15] I.S. Gradshteyn and I.M. Rhyzik, Table of Integrals, Series, and Products (Academic Press, New York, 2007), p. 859, 7th ed.
- [16] V. Prasolov and Y. Solovyev, *Elliptic functions and integrals* (AMS, Providence, 1991), p. 25.
- [17] F.M.S. Lima, Eur. J. Phys. 29, 1091 (2008).
- [18] F.S. Lopes, R.N. Suave and J.A. Nogueira, Rev. Bras. Ens. Fis. 40, e3313 (2018).
- [19] A. Belendez, E. Arribas, A. Marquez, M. Ortuno and S. Gallego, Eur. J. Phys. 32, 1303 (2011).
- [20] T.G. Douvropoulos, Eur. J. Phys. 33, 207 (2012).
- [21] N.H. Abel, Journal f
  ür die Reine und Angewandte Mathematik 2, 101 (1827).
- [22] C.G.J. Jacobi, Fundamenta nova theoriae functionum ellipticarum (Sumtibus Fratrum, Königsberg, 1829).
- [23] A.R. Chouikha, J. Nonlinear Math. Phys. 12, 162 (2005).
- [24] I. Singh, P. Arun and F.M.S. Lima, Rev. Bras. Ens. Fis. 40, e1305 (2018).
- [25] E.T. Whittaker and G.N. Watson, A Course of Modern Analysis (Cambridge University Press, Cambridge, 1927), 4th ed.
- [26] T. Lewowski and K. Wozmiak, Eur. J. Phys. 23, 461 (2002).
- [27] S. Gil, A.E. Legarreta and D.E. di Gregorio, Am. J. Phys. 76, 843 (2008).
- [28] J.C. Fernandes, P.J. Sebastião, L.N. Gonçalves and A. Ferraz, Eur. J. Phys. 38, 045004 (2017).