

# REVISTA BRASILEIRA DE Entomologia A Journal on Insect Diversity and Evolution www.sbe.ufpr.br/



## Biology, Ecology and Diversity

# Spatial and temporal dynamics of drosophilid larval assemblages associated to fruits

## Renata Alves da Mata, Henrique Valadão, Rosana Tidon\*

Instituto de Ciências Biológicas, Campus Darcy Ribeiro, Universidade de Brasília, Brasília, DF, Brazil

#### ARTICLE INFO

#### ABSTRACT

Article history: Received 31 August 2014 Accepted 11 November 2014 Associate Editor: Rodrigo F. Krüger

Keywords: Diptera; Diversity Drosophila Drosophilidae Neotropical The study of organisms and their resources is critical to further understanding population dynamics in space and time. Although drosophilids have been widely used as biological models, their relationship with breeding and feeding sites has received little attention. Here, we investigate drosophilids breeding in fruits in the Brazilian Savanna, in two contrasting vegetation types, throughout 16 months. Specifically, larval assemblages were compared between savannas and forests, as well as between rainy and dry seasons. The relationships between resource availability and drosophilid abundance and richness were also tested. The community (4,022 drosophilids of 23 species and 2,496 fruits of 57 plant taxa) varied widely in space and time. Drosophilid assemblages experienced a strong bottleneck during the dry season, decreasing to only 0.5% of the abundance of the rainy season. Additionally, savannas displayed lower richness and higher abundance than the forests, and were dominated by exotic species. Both differences in larval assemblages throughout the year and between savannas and gallery forests are consistent with those previously seen in adults. Although the causes of this dynamic are clearly multifactorial, resource availability (richness and abundance of rotten fruits) was a good predictor of the fly assemblage structure.

© 2015 Sociedade Brasileira de Entomologia. Published by Elsevier Editora Ltda. All rights reserved.

#### Introduction

The family Drosophilidae, which includes the genus *Drosophila*, has a cosmopolitan distribution and includes about 4,000 species (Brake and Bächli, 2008). These small flies are abundant in various types of environments, are easily manipulated, have a short life cycle, and produce a large number of offspring (Markow and O'Grady, 2008). For these reasons, some species of this family have long been used as biological models, mainly in Genetics and Molecular Biology (Brookes, 2001; Clark et al., 2007). The relationships between these organisms and their environment, however, are relatively less understood; this is unfortunate, because "surveying *Drosophila* breeding site distribution can provide the basis for testing many evolutionary ecological hypotheses" (Markow and O'Grady, 2008).

There are currently 128 nominal species of the family Drosophilidae recorded in the Brazilian savanna (Blaunch and Gottschalk, 2007; Chaves and Tidon, 2008; Mata et al., 2008; Roque and Tidon, 2008; Roque and Tidon, 2013; Valadão et al., 2010), locally known as Cerrado (see methods). The drosophilids of this biome have been

\*Corresponding author.

systematically studied for 15 years by capturing adults with traps, thereby generating much information toward the understanding of the organization of these insects' communities (Mata and Tidon, 2013; Roque et al., 2013; Tidon, 2006). The large, natural heterogeneity of the Cerrado is expressed in the drosophilid assemblages at both the spatial and temporal dimensions.

For example, assemblages from forest and savannas are quite different, each one having a particular set of characteristic species. The drosophilid assemblages of the gallery forests are richer in species, mainly the rare species, than those of the savannas. Indeed, the majority of rare species is exclusively from or prefers forests. The abundance of flies, on the other hand, is typically higher in the savannas, which are dominated by exotic and widespread species. During the rainy season, when many plant species produce and disperse fleshy fruits (Oliveira, 1998), the richness and abundance of flies are high. On the other hand, in the dry season the populations of these flies suffer strong bottlenecks, and many species are no longer captured (Mata and Tidon, 2013; Roque et al., 2013; Tidon, 2006). However, as the niches of immature and adult flies differ greatly during their life cycles (Powell, 1997), it is unknown if the results obtained from adults apply to the immature stages.

Drosophilids breed on different types of substrata, including fungi, flowers, leaves, and even animal carcases (Carson, 1971). The few

E-mail: rotidon@pq.cnpq.br (R. Tidon).

studies focusing on larvae assemblages in the Brazilian savanna, however, have indicated that drosophilids are associated more with fruits. These flies were found especially breeding in wolf apples (*Solanum lycocarpum* A.St.-Hil., Solanaceae) (Leão and Tidon, 2004), moriche palms (*Mauritia flexuosa* L.f., Arecaceae) (Valadão et al., 2010), and *Emmotum nitens* (Benth.) Miers (Icacinaceae) (Roque et al., 2009). Although these studies have revealed some aspects of the population dynamics of the larvae, they were episodic and focused on only a few focal plant species.

The aim of this study was to investigate the drosophilid larval assemblages in fruits of two contrasting vegetations of the Cerrado, savanna (cerrado sensu stricto) and gallery forests, across four protected areas in the Central region of Brazil, over 16 months. Based on previous adult drosophilid data, we tested six predictions derived from comparisons between dry and rainy season and between savanna and gallery forest: (1) the abundance of drosophilid larvae is higher in the rainy season; (2) the richness of drosophilid species is higher in the rainy season; (3) the fluctuation of drosophilid abundance and richness is associated with fluctuation in resource availability throughout seasons; (4) the abundance of drosophilid larvae is higher in the savanna; (5) drosophilid richness is higher in forests, and (6) the relative abundance of exotic species is higher in the savanna. Besides the original conclusions obtained from these predictions, they also allowed the determination of whether the patterns of larvae assemblages are consistent with those found in adult assemblages.

#### Material and methods

#### Area of study

This study was conducted in four protected areas of the Distrito Federal, Brazil: Estação Ecológica de Águas Emendadas - ESECAE (15°34'26" S, 47°34'58" W), Parque Nacional de Brasília - PNB (15°43'56" S, 47°55'53" W), Jardim Botânico de Brasília - JBB (15°52'42" S, 47°50'17" W), and Reserva Ecológica do IBGE (15°56'31" S, 47°52'41" W). In each protected area, two gallery forest areas and two savanna areas (*cerrado sensu stricto*), approximately 400 m<sup>2</sup> each and at least 200 m away from each other, were sampled monthly between October 2010 and January 2012.

The landscape of the Cerrado is a mosaic of vegetation types, ranging from grasslands and savannas to forests (Ratter et al., 1997). The savanna vegetation shows highly variable structure on the welldrained interfluves, while gallery forests, or other wetland vegetation follow the watercourses (Oliveira and Marquis, 2002). There is a predominance of a savanna vegetation type, called *cerrado sensu stricto*, which harbours a unique array of drought- and fire-adapted plant species. Therefore, most gallery forests are embedded in an open vegetation matrix, and the transition between them is usually sharp.

The Cerrado climate is highly seasonal, characterized by a well-defined dry season from May to September. The average annual rainfall is 1500 mm, but the rains are heavily concentrated between November and March (Eiten, 1972). The Cerrado is, therefore, a very heterogeneous biome due to the interacting effects of seasonality, topography, and edaphic features, as well as climate fluctuations during the Quaternary and human disturbance (Oliveira and Marquis, 2002). This system combines a set of ecological and historical contexts of special interest to those studying the complexities of tropical communities.

#### Data collection

During each collection event, two collectors searched for 30 minutes for fallen fruits on the ground in each area, for a sampling effort total of eight hours each month, and 128 hours throughout the study for each collector. On these occasions, fruits of various species were collected, intact or partially degraded in different stages of decay. No more than 50 fruits from each plant species were collected in each area/day, but they rarely found more than this amount of fruit. As each fruit represents a portion of the entire resource (a species of fruit) and the larvae in each fruit is not able to disperse to other fruits, each fruit was considered a fragment of the resource. Fruits were identified using field guides (Silva-Júnior, 2005; Silva-Júnior and Pereira, 2009; Kuhlmann, 2012), and in some cases a specialist was consulted. In the laboratory, the fruits were weighed and stored individually in plastic containers with vermiculite moistened with a solution of Nipagin®, an inhibitor of filamentous fungi. These containers were covered with a thin, translucent piece of cloth to retain the adults that emerged from the fruit. All fruits were stored at a constant temperature (25 °C). The adults that emerged from the fruits were removed every other day and stored in microtubules with 70% alcohol. The identification of the flies was based on taxonomic keys (Burla and Pavan, 1953; Freire-Maia and Pavan, 1949), descriptions (Chassagnard and Tsacas, 1993), and on the male terminalia in the case of cryptic species (Vilela and Bächli, 1990). Voucher specimens were deposited in the drosophilid collection of the Laboratório de Biologia Evolutiva of the Instituto de Ciências Biológicas of the Universidade de Brasília. The authorship of drosophilid species can be found at TaxoDros (Bächli, 2014).

#### Analyses

Comparisons of abundance and richness between the two seasons were performed visually, using graphs and tables. Statistical analysis was not used at this stage because the sample sizes were extremely low in the dry season months. To quantify and test the associations between resource availability and fly community, Pearson's correlations were analysed in four contexts: (1)  $\text{Log}_{10}$  of the fruit relative abundances x  $\text{Log}_{10}$  of the drosophilid relative abundances; (2)  $\text{Log}_{10}$  of the fruit relative abundances x  $\text{Log}_{10}$  of the drosophilid species richness; (3)  $\text{Log}_{10}$  of the fruit relative weights x  $\text{Log}_{10}$  of the drosophilid relative abundances, and (4)  $\text{Log}_{10}$  of the relative fruit weights x  $\text{Log}_{10}$  of drosophilid richness. The variables evaluated were pooled for each month, standardized by the total (with the exception of Drosophilidae richness), and  $\text{log}_{10}$  transformed to minimise the drastic differences between months and, consequently, maximize the detection of associations between variables.

To test for differences in fly richness between the two habitats, individual-based rarefaction curves were made for the forests and savannas, with individual fragments of fruit considered the sampling unit (EstimateS 9.0; Colwell, 2013). In addition, rank-abundance plots were obtained for forests and savanna species to investigate the species abundance distribution pattern in these environments.

Each month, the relative abundance of exotic and neotropical species in the two environments was compared with a chi-square test. The Bonferroni correction was used to prevent the spread of Type 1 error. To adjust the data to the test, these comparisons were made only for months when drosophilids were present in both habitats (total abundance = 1).

The drosophilid species (individually) were standardised and fourth-root transformed, in order to minimise the large differences in the number of drosophilid specimens among samples (fruit species) and to weight the rare species. Next, a similarity matrix between samples, based on the Bray-Curtis index, was calculated. Then, this matrix was submitted to the permutation multivariate analysis of variance (PERMANOVA) (Anderson, 2001; Anderson et al., 2008) to test for significant differences in the structure of drosophilid assemblages between forests and savannas.

The principal coordinates analysis (PCO) ordination was used to illustrate the dissimilarity relationships of the drosophilid assemblages of fruit species, classified according to the habitats where

#### Table 1.

Abundance of the most common drosophilid species (n > 20) whose larvae develop in the most common Cerrado fruits (n > 10) in drosophilids and fruits, respectively, with less than 20 and 10 individuals pooled as "others". The data were sampled between October 2010 and January 2012.

*				-			-	-							
Fruit species	D. nebulosa	Z. indianus	D. willistoni	D. malerkotliana	D. simulans	D. fumipennis	D. atrata	D. immigrans	Gtrip 01	D. mediopunctata	D. mediostriata	D. cardini	R. bivisualis	Others	Total abundance
Cerrado seusu stricto	•						•								
Cariocar brasiliense	1,109	403	475	46	20	39	0	16	0	0	3	9	0	11	2,131
Pouteria ramiflora	35	755	56	0	9	4	0	0	0	0	0	1	2	2	864
Syagrus sp.	30	43	0	0	8	0	0	0	0	0	0	0	2	1	84
Syzygium jambos	18	18	0	0	28	0	0	0	0	0	0	0	0	0	64
Byrsonima sp.	19	24	1	2	0	0	0	0	0	0	0	0	0	0	46
Emmotum nitens	5	23	0	0	1	0	0	0	0	0	0	0	0	0	29
Eugenia dysenterica	0	12	0	0	1	0	0	0	0	0	0	0	5	0	18
Other plant species	20	36	0	0	6	0	0	0	0	0	1	1	2	0	66
Drosophilid abundance in cerrados	1,236	1,314	532	48	73	43	0	16	0	0	4	11	11	14	3,302
Gallery forest															
Fruit forest 01	31	9	92	240	2	11	8	1	1	12	0	0	0	2	409
Alibertia edulis	57	27	19	0	0	0	0	0	1	1	1	0	0	1	107
Garcinia gardneriana	5	0	73	14	0	0	0	0	0	0	0	0	0	6	98
Diospyros hispida	10	0	5	0	0	0	16	0	0	0	0	0	0	2	33
Emmotum nitens	6	7	4	0	0	0	0	0	0	0	0	0	0	0	17
Other plant species	13	0	13	0	2	0	0	0	14	2	8	0	0	4	56
Drosophilid abundance in forests	122	43	206	254	4	11	24	1	16	15	9	0	0	15	720
Total drosophilid abundance	1,358	1,357	738	302	77	54	24	17	16	15	13	11	11	29	4,022

they were found (savannas or forests). According to this analysis, fruit species that are similar to each other will be closer in multidimensional space, while those with different assemblages will be more distant. The Spearman correlation between drosophilid species and the first and second PCO axis pointed out which species were mainly responsible for grouping the fruits in the multidimensional space.

#### Results

In this study, 2,496 fruits from 57 plant taxa were sampled. Among these, only 548 fruits from 27 species were colonized by drosophilid larvae. From these substrates, 4,022 drosophilid adults emerged in the laboratory, representing 23 species, most (2,645 individuals) belonging to the genus *Drosophila*. We also found *Zaprionus indianus*, *Scaptodrosophila latifasciaeformis*, *Rhinoleucophenga bivisualis*, and four other morphospecies of *Drosophila*, one of which was classified in the *D. tripunctata* group (Gtrip01) (Table 1, Appendix 1).

#### Temporal variation

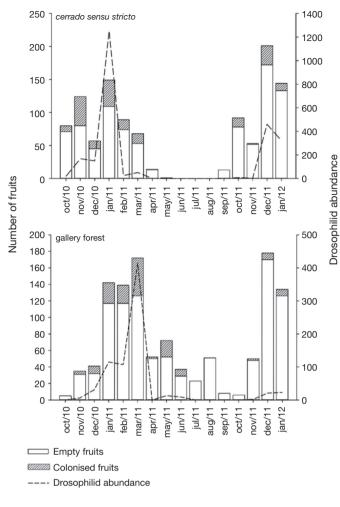
The richness and abundance of fruits and drosophilids were notably higher during the rainy season (Table 2). In the dry season, when the flies suffered a strong population bottleneck, there was a drastic reduction in the resource supply. The three drosophilid species found in the dry season (*D. nebulosa D. simulans*, and *D. willistoni*) were among the five most abundant species of the rainy season.

The number of available fruits, both those colonised by flies and empty ones (those that did not register any emergence after an observation period of 30 days), fluctuated throughout time, as well as drosophilid abundance (Fig. 1) and richness (Fig. 2). During the core of the dry season (June to September), a strong population bottle-neck was recorded (Fig. 1), even with available fruits (in the case of forests). Drosophilid species' richness also declined sharply during this season (Fig. 2). It is important to emphasise the large amount of empty fruits in both environments, except at the core of the dry season in the savanna vegetation (when we did not find any fruit) (Figs. 1 and 2).

The correlations (1)  $Log_{10}$  of the fruit relative abundances x  $Log_{10}$  of the drosophilid relative abundances and (2)  $Log_{10}$  of the fruit relative abundances x  $Log_{10}$  of the drosophilid species richness were strong (r = 0.98 and r = 0.94, respectively), as were the correlations (3)  $Log_{10}$  of the fruit relative weight x  $Log_{10}$  of the drosophilid relative abundances and (4)  $Log_{10}$  of the relative fruit weight x  $Log_{10}$  of drosophilid richness (r = 0.91 and r = 0.84, respectively). All correlations were significant (p < 0.005), confirming that the increased availability of fruits in terms of abundance and weight corresponds to a greater abundance and richness of flies.

#### Spatial variation

Rarefaction curves of drosophilid species showed that the forests were richer than the savannas, while the latter had more specimens (Fig. 3). The most abundant species in the savannas were *Zaprionus indianus* (40%), *Drosophila nebulosa* (37%), and *D. willistoni* (16%), while the forests were dominated by *D. malerkotliana* (35%), *D. willistoni* (29%), and *D. nebulosa* (17%). Due to the extremely low sample size in the dry season months, these analyses were performed with combined data from both seasons.



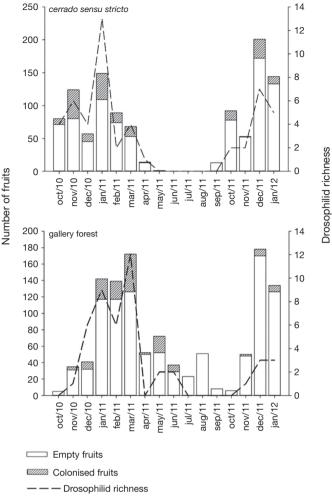
**Figure 1.** Availability of empty/colonised fruits, and drosophilid abundance between October 2010 and January 2012.

The relative abundance of exotic and neotropical drosophilids also varied throughout months and between vegetations (Fig. 4). In the rainy season, the dominance of exotic species was higher in savannas than in forests, with the exception of March 2011 (Fig. 4A). The fruits of the forests were characterized by the predominance of neotropical drosophilids (between 75% and 100%), and only in March they reach a minimum of 53% (Fig. 4B).

The PERMANOVA results revealed significant differences in the structure of drosophilid assemblages between forests and savannas (Table 3). The PCO ordination of the fruit species, based on the structure of drosophilid assemblages, allocated forest fruits in the right side of the multidimensional space, while fruits from savannas tended to be located in the left lower side of this space. *Drosophila willistoni* (r = 0.40), *Rhinoleucophenga bivisualis* (r = -0.46), and *Zaprionus indianus* (r = -0.54) were more correlated to the first PCO axis. *Drosophila willistoni* (r = 0.48) was also correlated to the second PCO axis, together with some species of the *D. tripunctata* group: *Gtrip01* (r = 0.38), *D. mediostriata* (r = 0.35), and *D. mediopuncata* (r = 0.35) (Fig. 5).

#### Discussion

This is the first study investigating larval assemblages of drosophilids in the Neotropical Region, using a standardized sampling design at a considerable spatial and time scale and community multivariate





#### Table 2.

Richness and abundance of fruits and drosophilids in the two sampled seasons and vegetations.

Variables	Dry se	eason	Rainy s	season
	Cerrados	Forests	Cerrados	Forests
Fruit richness	1	2	15	12
Fruit abundance	1	13	359	176
Drosophilid richness	1	3	15	18
Drosophilid abundance	1	22	3,301	698

#### Table 3.

Results of a PERMANOVA showing differences in the structure of drosophilid assemblages (23 species) between cerrados and forests, as obtained using 9,999 permutations under a reduced model and based on Bray-Curtis similarity among fruit species (27 fruit species).

Source of variation	DF	SS	MS	Pseudo-F	Р
Vegetation	1	16,114	16,114	7.4116	0.0001
Residual	26	56,527	2,174		
Total	27	72,641			

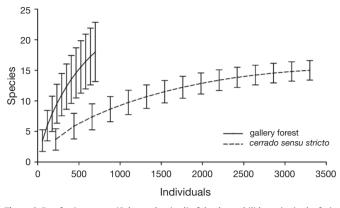


Figure 3. Rarefaction curves (Sobs randomised) of the drosophilid species in the fruits of the cerrados and forests. Vertical bars represent confidence intervals (95%).

analysis. It confirmed that the drosophilid larval assemblages associated with fruits varied within time and space, and reflected the same dynamics observed in adult communities (Mata and Tidon, 2013; Roque et al., 2013; Tidon et al., 2003; Tidon, 2006).

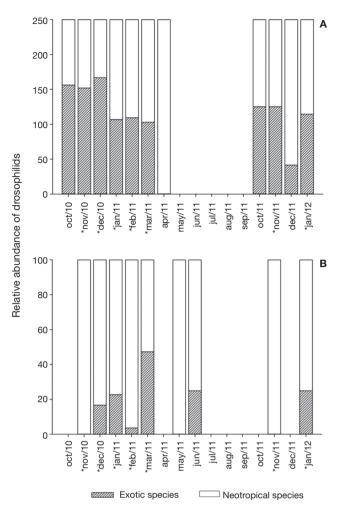
#### Temporal variation

Temporal fluctuations in insect populations have long been associated with fluctuations in environmental factors (Wolda, 1978, 1988). In fact, in temperate areas, many drosophilid species go through drastic bottlenecks during the winter, due to the intense cold (Pattersson, 1943; Poppe et al., 2013). In the tropics, on the other hand, the temperature throughout the year varies less, and seasonal drosophilid population cycles are probably regulated by precipitation (Prakash and Reddy, 1979), the main climatic factor regulating the dry and rainy cycles. Nonetheless, previous studies in the Cerrado biome (Tidon, 2006) have not found consistent relationships between the abundance of drosophilid species and the climatic parameters (temperature, rainfall, relative humidity, and light intensity). Here, we showed that the biomass and the number of fruits available in the environment over time were closely associated with the temporal fluctuations of the fly assemblages. As such, this is the first study in the Brazilian savanna that shows strong and significant positive association between the flies and an environmental factor.

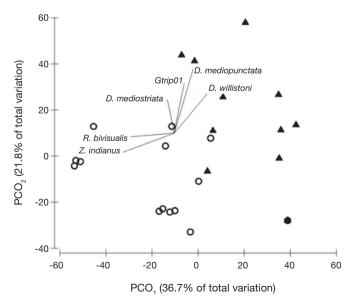
## Spatial variation

The drosophilid larvae assemblages varied between forests and savannas. Forests, which are the richest habitats, were characterized by neotropical species such as those of the *Drosophila willistoni* subgroup and *D. tripunctata* group. The savannas, on the other hand, revealed higher drosophilid abundance but lower species richness, with great dominance of exotic species (*D. simulans* and *Z. indianus*). The differences in abiotic conditions between these two vegetations are probably affecting their respective drosophilid species subsets.

Savannas are probably stressful for most neotropical drosophilids due to their relatively harsh abiotic conditions (Eiten, 1972; Ribeiro and Walter, 1998). The strong dry season that characterizes this biome is far more pronounced in this open vegetation, imposing a great hydrological stress on the communities living under those conditions (Franco and Lüttge, 2002). In *Drosophila*, narrowly distributed tropical species have low means and low genetic variation for desiccation, as compared with those of widely distributed species (Kellermann et al., 2009). Thus, the conditions of environment in savanna may impose constraints or decrease the fitness of the species that do not present adaptative traits offering resistance to desiccation. Also, such seasonal fluctuations can act as a recurrent disturbance factor



**Figure 4.** Relative abundance of exotic and neotropical species throughout the sampling months in cerrado (A) and forests (B). \* indicates significant differences (#a = 0.007 after Bonferroni correction) in the proportions between habitats.



**Figure 5.** Principal Coordinate Analysis (PCO) showing the dissimilarity relationships, based on the drosophilid assemblage structure (23 species; Bray-Curtis similarity), among the fruit species (27 species), which were classified according to the habitats where they were sampled. Open circles are fruit species from cerrados, and closed triangles are fruit species from forests.

that has shaped communities throughout evolutionary time, selecting for life-history traits that promote either organismal flexibility or evolvability (Meyers and Bull, 2002; Lee and Gelembiuk, 2008). It is possible that the typical savanna species, mainly exotics and widely distributed neotropical species (Tidon, 2006; Mata et al., 2008), present traits that make them tolerant to hydrological stress. This environmental filtering is the process by which certain physiologically and ecologically compatible species (showing particular traits) survive and persist in a community, while others do not (Kraft et al., 2008; Mayfield et al., 2009). Forests, in contrast, are more stable and offer more microenvironments (Tidon, 2006; Roque et al., 2013) for species to stably coexist for a more extensive time period.

## Empty fruits

A surprising result of this study was the huge amount of fruits with no emergence of flies, in both seasons. It is possible that the absence of flies in these resource fragments was due to the artificial laboratory conditions, but this option seems unlikely, considering that the temperature and humidity were controlled, and the fruits were constantly monitored. In this context, even recognising that mortality may be higher in the laboratory, it would be likely that the fruits showing no emergencies were truly empty, that is, they were not colonised by drosophilids in the field.

Unoccupied fruits were common in both environments and seasons, suggesting that potential resources for larval development are not saturated. Historically, competition has not been argued as the main factor structuring insect communities (Shorrocks et al., 1984), and in drosophilids this process was seldom documented in natural areas (Grimaldi and Jaenike, 1984). For competition to occur, the resource must be limited, which does not seem to be the case of fruit availability in this study.

It is important to consider, however, that the feeding resource of flies (larvae and adults) is not the fruit itself, but rather the bacteria and yeasts involved in its decomposition. It is possible that environmental fluctuations alter the microorganisms growing in fruits. As the fruit's nutritional value can vary according to season (Worman and Chapman, 2005), the nutritional insufficiency could explain the non-colonised fruits: despite its availability in the field, the fruit does not harbour microorganisms that feed drosophilids. Indeed, Biere and Bennett (2013) pointed out that many studies considering only two-level interactions (plant-insect) might fail to detect the answers for certain patterns observed in nature, as these systems often involve interactions among three or more levels (e.g., plant-microorganisms-insects). Such interactions not only add to the necessary complexity for explaining these patterns, but they also have important implications for ecology, evolution, and conservation biology (Klaczko et al., 1983; Biere and Bennett, 2013). Therefore, the evaluation of bacteria and yeast composition in these substrates corresponds to a key research agenda required for reaching more robust conclusions in this theme.

#### Conclusions

This study confirmed that the drosophilid larval assemblages associated with fruits varied temporally and spatially, following the same dynamics observed in adults. It also related the strong seasonal drosophilid cycles with resource availability: during the rainy season drosophilids and fruits are found in large numbers, while in the dry season the populations experience a strong bottleneck accompanied by resource scarcity. The relationship between fruits and drosophilids, however, is not simple and straightforward. Besides the fruiting of flowering plants, moisture from the wet season provides a favourable environment both for the flies as well as for the microbiota that they feed on. Future studies should investigate the assemblages of microorganisms present in the breeding sites of the flies, aiming at a better understanding of the complex tri-trophic interactions of the microorganism-fruit-fly system.

The evolutionary consequences of the successive bottlenecks throughout the dry seasons, followed by population expansions in the rainy seasons, are not fully understood. The low humidity and the scarcity of resources in the dry season, mainly in the open vegetation of the biome, are likely to act as strong environmental filters in time and space, selecting different species in the community from the regional species' pool (as well as on different individuals in the population) according to their niche characteristics and traits. Moreover, the small population sizes during the dry season predispose these populations to genetic drift. These two hypotheses are not exclusive and should be investigated in the future. Also, investigations will focus on the species' trait distribution in the Cerrado habitats.

#### Acknowledgements

We would like to thank PPG-Ecologia and the four Ecological Reserves (ESECAE, PNB, IBGE, and JBB) for logistic support, and Pedro Henrique S. Lopes for his help with field and laboratory work. We also thank Dr. Carolyn Elinore Barnes Proença and Msc. Marcelo Kuklmann for their valued help in plant identification. Financial support was provided by the Conselho Nacional de Desenvolvimento Científico e Tecnológico (CNPq), Coordenação de Aperfeiçoamento de Pessoal de Nível Superior (CAPES), and Fundação de Apoio à Pesquisa do Distrito Federal (FAPDF).

#### **Conflicts of interest**

The authors declare no conflicts of interest.

#### Appendix 1

Abundance of drosophilid species whose larvae develop in Cerrado fruits in the rainy and dry seasons, as well as in *cerrado sensu stricto* and gallery forest habitats. The data were sampled between October 2010 and January 2012

Season/ Habitat	Fruit species	D. atrata	D. bocainenses	D. capricomi	D. cardini	D. fumipennis	D. hydei	D. immigrans	D. malerkotliana	D. mediopunctata	D. mediostriata	D. mercatorum	D. nebulosa	D. paulistorum	D. simulans	D. stutervanti	D. willistoni	Drosophila 01	Drosophila 02	Drosophila 03	Gtrip 01	R. bivisualis	S. latifasciaeformis	Z. indianus	Total abundance
Rainy																									
Cerrado	Cariocar brasiliense A.StHil.		1		9	39		16	46		3	3	1,109	1	20	4	475						2	403	2,131
	Pouteria ramiflora (Mart.) Radtlk				1	4							35		9	1	56					2	1	755	864
	Syagrus sp.											1	30		8							2		43	84
	Syzygium jambos (L.) Alston												18		28									18	64

Hindows is a set of the set of	Season/ Habitat	Fruit species									1													is		
Priviour intens (Benth.) Miers       5       1       1       29         Pidium saltare (O.Berg)       14       1       5       1       1         Equini dysentrica DC.       1	Παυιται		D. atrata	D. bocainenses	D. capricorni	D. cardini	D. fumipennis	D. hydei	D. immigrans	D. malerkotliana	D. mediopunctata	D. mediostriata	D. mercatorum	D. nebulosa	D. paulistorum	D. simulans	D. stutervanti	D. willistoni	Drosophila 01	Drosophila 02	Drosophila 03	Gtrip 01	R. bivisualis	S. latifasciaeformis	Z. indianus	Total abundance
Indiana lattice (Cherg)       Image: Im		Byrsonima sp.								2				19				1							24	46
Landrum       Landrum       I       <		Emmotum nitens (Benth.) Miers												5		1									23	29
Fruit cerrado 01														14											6	20
Solicia multiflora (Lam.) DC.       1       1       1       2       2       4       6         Andra humilis Mart. Ex Benth       1       3       1       5       1       2       4       4         Componencia pubescens (Mart.       1       1       3       2       2       1       1       4       4         Prisition Statt. EX Benth       1       1       1       2       2       1       1       1       4       4         Componencia pubescens (Mart.       5       5       2       2       1       1       4       40         Prisition Statt. Stath. Arc.       8       11       1       2       1       1       1       92       1       1       1       92       1       1       1       92       1       1       1       92       1       1       1       92       1       1       1       92       1       1       1       92       1		Eugenia dysenterica DC.														1							5		12	18
Brisinum guidchaudii Trécul       1       1       1       1       2       4       5         Andra humilis Mart, EX Benth       1       1       1       2       2       4       4         Camponenesia pubbecens (Mart, EX Benth       1       1       2       31       2       92       1       1       9       4         Forest       Pidlum sp.       1       1       240       12       31       2       92       1       1       9       409         Forest       Pidlum sp.       1       1       240       12       31       2       92       1       1       9       409         Albertia eduits (Rich, A.Rich, ex       1       1       240       12       31       2       92       1       1       9       409         Albertia eduits (Rich, A.Rich, ex       1       1       24       1       1       9       9       9       10 <td></td> <td>Fruit cerrado 01</td> <td></td> <td>4</td> <td></td> <td>4</td> <td></td> <td></td> <td></td> <td></td> <td></td> <td></td> <td></td> <td></td> <td>6</td> <td>14</td>		Fruit cerrado 01												4		4									6	14
Andra Amin Muniis Mart. Ex Benth       1       1       1       1       1       4       4         Anacardium humile A.StHill.       -       2 <td< td=""><td></td><td>Salacia multiflora (Lam.) DC.</td><td></td><td></td><td></td><td></td><td></td><td></td><td></td><td></td><td></td><td></td><td></td><td></td><td></td><td></td><td></td><td></td><td></td><td></td><td></td><td></td><td></td><td></td><td>14</td><td>14</td></td<>		Salacia multiflora (Lam.) DC.																							14	14
Anacadium humile AstHil.       2       2       2       2       2       2       2       2       2       2       2       2       2       3		Brosimum gaudichaudii Trécul																					2		4	6
Amponnesia pubescens (Mart, sch C), Oberg. <ul> <li>Section 1</li> <li>Section 2</li> <li>Section 3</li> <li>Secti</li></ul>		Andira humilis Mart. Ex Benth				1						1													2	4
ex DC, O.Berg.       93/dium sp.       1       1       240       1       1       2       92       1       1       1       94       409         Forest       1       1       1       1       1       1       1       1       9       409         Alibertiae dulis (Rich.) A.Rich. ex       1       1       1       1       1       1       9       409         Alibertiae dulis (Rich.) A.Rich. ex       1       1       1       57       19       1       1       9       409         Garcinia gardneriana (Planch. & Iso Prina) Zappi       1       1       1       1       57       1       4       5       6       4       5       6       4       5       5       6       4       5       5       7       3       14       5       5       5       7       3       14       5       5       5       6       4       4       5       5       5       7       3       14       5       5       5       7       3       14       5       5       5       5       5       5       5       5       5       5       5       5       5       5		Anacardium humile A.StHil.																							4	4
Answer																2										2
Aliberia edulis (Rich,) A.Rich, ex 1 1 1 5 19 1 27 19 1 27 19   Carcinia gardneriana (Planch, & 1 1 5 73 6 98   Diospyros hispida A.DC 16 1 3 1 4 25   Hymenaea martiana Hayne 8 3 14 25   Emmorum nitens (Benth,) 8 3 14 26   Fuit forest 02 7 1 8 9   Fuit forest 03 1 1 1 1 1   Rivit forest 04 1 1 1 1 1   Privit forest 04 1 1 1 1 1   Privit forest 04 1 1 1 1 1 1   Privit forest 04 1 1 1 1 1 1   Privit forest 04 1 1 1 1 1 1   Privit forest 04 1 1 1 1 1 1   Privit forest 04 1 1 1 1 1 1   Privit forest 04 1 1 1 1 1 1   Privit forest 04 1 1 1 1 1 1   Privit forest 05 1 1 1 1 1   Privit forest 04 1 1 1 1 1   Privit forest 05 1 1 1 1 1   Privit forest 05 1 1 1 1 1   Pr		Psidium sp.												1												1
DC.       Garcinia gardneriana (Planch. &       14       5       73       6       98         Triana J Zappi       Diospyros hispida A.DC.       16       1       3       1       4       25         Hymenaea martiana Hayne       8       3       14       5       3       14       25         Emmotum nitens (Benth.)       6       4       7       17         Fruit forest 02       1       8       9         Fruit forest 03       2       4       7       1         Myronina basiloba A.Juss.       1       1       2       2       2         Myronina basiloba A.Juss.       1       1       1       2       1       2         Pruit forest 03       1       1       1       1       1       2       2         Myronina basiloba A.Juss.       1	Forest	Fruit forest 01	8				11		1	240	12			31		2		92	1		1	1			9	409
Trian Zapi       1       3       1       4       25         Jospros hispida A.D.C.       16       1       3       1       4       25         Hymenaea martiana Hayne       8       3       14       25         Emmotum nitens (Benth.)       6       4       7       17         Fruit forest 02       1       8       9       2         Infortum cognatum (Miers)       2       8       9       2         AC.Sm.       1       1       1       2       2         Infortum cognatum (Miers)       1       1       1       2       2         Vit forest 04       1       1       1       1       1       1       1         Tory       1 <td< td=""><td></td><td></td><td></td><td></td><td>1</td><td></td><td></td><td></td><td></td><td></td><td>1</td><td>1</td><td></td><td>57</td><td></td><td></td><td></td><td>19</td><td></td><td></td><td></td><td>1</td><td></td><td></td><td>27</td><td>107</td></td<>					1						1	1		57				19				1			27	107
km       km       3       14       25         km       km       3       14       25         km       km       6       4       7       17         km       fruit forest 02       1       8       9         km       2       2       2       2       2         km       2       2       2       2       2       2         km       1       2<										14				5				73						6		98
Emmotum nitens (Benth.)       6       4       7       17         Fruit forest 02       1       8       9         Fruit forest 03       2       2       2         Cheiloclinium cognatum (Miers)       2       2       2         Marsin basiloba A.Juss.       1       1       2         Fruit forest 04       1       1       1         Fruit forest 05       1       1       1         Dry       1       1       1       1         Cerrado       Psidium sp.       1       1       1         Forit foreso 1.f.       1       1       1       1         Dry       1       1       1       1       1         Cerrado       Psidium sp.       1       1       1       1         Forest       Mauritia flexuosa Lf.       8       2       4       14         Diopyros hispida A.DC.       7       1       14       14		Diospyros hispida A.DC.	16					1						3			1	4								25
Fuit forest 02189Fuit forest 03222Cheiloclinium cognatum (Miers) A.C.Sm.212Byrsonina basiloba A.Juss.112Fruit forest 04111Tory111CerradoPsidium sp.11ForestMauritia flexuosa L.f.824Dispyros hispida A.DC.718		Hymenaea martiana Hayne										8								3		14				25
Fuit forest 03222hiloc intum cognatum (Miers) A.C.Sm.212Bysonina basiloba A.Juss.112Fuit forest 041111Fuit forest 051111Dry11111CerradoSidium sp.111ForestMairtia flexuosa L.f.82414Dispyros hispida A.DC.7188		Emmotum nitens (Benth.)												6				4							7	17
Cheiloclinium cognatum (Miers)22AC.Sm.Byrsonima basiloba A.Juss.11Byrsonima basiloba A.Juss.111Fruit forest 04111Fruit forest 05111DrySidium sp.11CerradoPaidium sp.11ForestMauritia flexuosa L.f.82414Dispyros hispida A.DC.71821		Fruit forest 02												1				8								9
A.C.Sm.A.C.Sm.12Byrsonina basiloba A.Juss.112Fruit forest 04111Tory111CerradoPsidium sp.11ForestMauritia flexuosa L.f.82414Dispyros hispida A.DC.718214		Fruit forest 03												2												2
Fruit forest 0411Fruit forest 0511Dry											2															2
Fuit forest 0511Dry		Byrsonima basiloba A.Juss.			1													1								2
Dry Cerrado Psidium sp. 1 11 Forest Mauritia flexuosa L.f. 8 2 4 14 Diospyros hispida A.DC. 7 1 8		Fruit forest 04												1												1
Cerrado     Psidium sp.     1     1       Forest     Mauritia flexuosa Lf.     8     2     4     14       Diospyros hispida A.DC.     7     1     8		Fruit forest 05												1												1
Forest Mauritia flexuosa L.f. 8 2 4 14 Diospyros hispida A.DC. 7 1 8	Dry																									
Diospyros hispida A.DC. 7 1 8	Cerrado	Psidium sp.												1												1
	Forest	Mauritia flexuosa L.f.												8		2		4								14
Total abundance 24 1 2 11 54 1 17 302 15 13 4 1,358 1 77 6 738 1 3 1 16 11 9 1,357 4,022		Diospyros hispida A.DC.												7				1								8
	Total abu	ndance	24	1	2	11	54	1	17	302	15	13	4	1,358	1	77	6	738	1	3	1	16	11	9	1,357	4,022

#### References

- Anderson, M.J., 2001. A new method for non-parametric multivariate analysis of variance. Austral. Ecol. 26, 32-46.
- Anderson, M. J., Gorley, R.N., Clarke, K.R., 2008. PERMANOVA+ for PRIMER: guide to software and statistical methods. PRIMER-E Ltd., Plymouth.
- Bächli, G., 2014. TaxoDros: The database on taxonomy of Drosophilidae. Available at: http://taxodros.uzh.ch/ [accessed 25 Aug 2014].
- Biere, A., Bennett, A.E., 2013. Three-way interactions between plants, microbes and insects. Funct. Ecol. 27, 567-573.
- Blaunch, M.L., Gottschalk, M.S., 2007. A novel record of Drosophilidae species in the Cerrado biome of the state of Mato Grosso, west-central Brazil. Drosoph. Inf. Serv. 90, 90-96.
- Brake, I., Bächli, G., 2008. World Catalogue of Insects Drosophilidae (Diptera). Volume 9. Apollo Books, Strenstrup.
- Brookes, M., 2001. Fly: an experimentl life. Weindenfeld & Nicolson, London.
- Burla, H., Pavan, C., 1953. The 'calloptera' group of species (Drosophilidae, Diptera). Rev. Bras. Biol. 13, 291-314.
- Carson, H.L., 1971. The ecology of *Drosophila* breeding sites. Harold L-Lyon Arboretum Lecture, New York.
- Chassagnard, M.T., Tsacas, L., 1993. Le sous-genre Zaprionus s.str.: définition de groupes d'espèces et révision du sous-groupe vittiger (Diptera: Drosophilidae). Ann. Soc. Entomol. Fr. 29, 173-194.

Chaves, N.B., Tidon, R., 2008. Biogeographical aspects of drosophilids (Diptera, Drosophilidae) of the Brazilian savanna. Rev. Bras. Entomol. 52, 340-348.

Clark, A.G., Eisen, M.B., Smith, D.R., Bergman, C.M., Gelbart, W.M., Oliver, B., et al., 2007. Evolution of genes and genomes on the *Drosophila* phylogeny. Nature 450, 203-218.

Colwell, R.K., 2013. EstimateS. Statistical estimation of species richness and shared species from samples. Ver. 9. Available at: http://purl.oclc.org/estimates (Accessed 15 May 2013)

- Eiten, G., 1972. The Cerrado vegetation of Brazil. Bot. Rev. 38, 201-341.
- Franco, A.C., Lüttge, U., 2002. Midday depression in savanna trees: coordinated adjustments in photochemical efficiency, photorespiration, CO2 assimilation and water use efficiency. Oecologia 131, 356-365.
- Freire-Maia, N., Pavan, C., 1949. Introdução ao estudo da drosófila. Cultus. 1, 1-171.
- Grimaldi, D., Jaenike, J., 1984. Competition in natural populations of mycophagous Drosophila. Ecology 65, 1113-1120.
- Kellermann, V., van Heerwaarden, B., Sgrò, C.M., Hoffmann, A.A., 2009. Fundamental evolutionary limits in ecological traits drive *Drosophila* species distributions. Science 235, 1244-1246.
- Klaczko, L.B., Powell, J.R., Taylor, C.E., 1983. Drosophila baits and yeasts: species attracted. Oecologia 59, 411-413.
- Kraft, N.J.B., Valencia, R., Ackerly, D.D., 2008. Functional traits and niche-based tree community assembly in an Amazonian forest. Science 322, 580-582.
- Kuhlmann, M., 2012. Frutos e sementes do Cerrado atrativos para fauna: guia de campo. Rede de Sementes do Cerrado, Brasília.

- Leão, B.F.D., Tidon, R., 2004. Newly invading species exploiting native host-plants: the case of the African Zaprionus indianus (Gupta) in the Brazilian Cerrado (Diptera, Drosophilidae). Ann. Soc. Entomol. Fr. 40, 285-290.
- Lee, C.E., Gelembiuk, G.W., 2008. Evolutionary origins of invasive populations. Evol. Appl. 1, 427-448.
- Markow, T. A., O'Grady, P., 2008. Reproductive ecology of Drosophila. Funct. Ecol. 22, 747-759.
- Mata, R.A., McGeoch, M., Tidon, R., 2008. Drosophilid assemblages as a bioindicator system of human disturbance in the Brazilian Savanna. Biodivers. Conserv. 17, 2899-2916.
- Mata, R.A., Tidon, R., 2013. The relative roles of habitat heterogeneity and disturbance in drosophilid assemblages (Diptera, Drosophilidae) in the Cerrado. Insect. Conserv. Divers. 6, 663-670.
- Mayfield, M.M., Boni, M.F., Ackerly, D.D., 2009. Traits, habitats, and clades: Identifying traits of potential importance to environmental filtering. Am. Nat. 174, E1-E22.
- Meyers, L.A., Bull, J.J., 2002. Fighting change with change: adaptive variation in an uncertain world. Trends Ecol. Evolut. 17, 551-557.
- Oliveira, P.E., 1998. Fenologia e biologia reprodutiva das espécies de Cerrado. In: Sano, S.M., Almeida, S.P. (eds.). Cerrado: ambiente e flora. Embrapa-CPAC, Planaltina, pp. 169-192.
- Oliveira, P.S., Marquis, R.J., 2002. The Cerrados of Brazil: ecology and natural history of Neotropical savanna. Columbia University Press, New York.
- Pattersson, J. T., 1943. The Drosophilidae of the southwest. The University of Texas Publications 4313, 7-214.
- Poppe, J.L., Valente, V.L.S., Schmitz, H.J., 2013. Population dynamics of drosophilids in the Pampa biome in response to temperature. Neotrop. Entomol. 42, 269-277.
- Powell, J. R., 1997. Progress and Prospects in Evolutionary Biology: The Drosophila Model. Oxford University Press, New York.
- Prakash, H.S., Reddy, G.S., 1979. Seasonality and population fluctuations in the Drosophila of Western Ghats. P. Indian. As-Anim. Sci. 88, 193-204.
- Ratter, J.A., Ribeiro, J.F., Bridgewater, S., 1997. The Brazilian cerrado vegetation and threats to its biodiversity. Ann. Bot. 80, 223-230.
- Ribeiro, J.F., Walter, B.M.T., 1998. Fitofisionomias do bioma Cerrado. In: Sano, S.M., Almeida, S.P. (eds.). Cerrado: ambiente e flora. Embrapa-CPAC, Planaltina, pp. 89-152.

- Roque, F., Hay, J.V., Tidon, R., 2009. Breeding sites of drosophilids (Diptera) in the Brazilian Savanna. I. Fallen fruits of *Emmotum nitens* (Icacinaceae), *Hancornia* speciosa (Apocynaceae) and Anacardium humile (Anacardiaceae). Rev. Bras. Entomol. 53, 308-313.
- Roque, F., Mata, R.A., Tidon, R., 2013. Temporal and vertical drosophilid (Insecta; Diptera) assemblage fluctuations in a neotropical gallery forest. Biodivers. Conserv. 22, 657-672.
- Roque, F., Tidon, R., 2008. Eight new records for drosophilids (Insecta: Diptera) in the Brazilian savanna. Drosoph. Inf. Serv. 91, 94-98.
- Roque, F., Tidon, R., 2013. Five new records of drosophilids (Diptera) in a riparian forest in the Brazilian savanna, an endangered neotropical biome. Ann. Entomol. Soc. Am. 106, 117-121.
- Shorrocks, B., Rosewell, J., Edwards, K., Atkinson, W., 1984. Interspecific competition is not a major organizing force in many insect communities. Nature 310, 310-312.
- Silva-Júnior, M.C., 2005. 100 árvores do Cerrado Guia de campo. Rede de Sementes do Cerrado, Brasília.
- Silva-Júnior, M.C., Pereira, B.A.S., 2009. + 100 Árvores do Cerrado. Matas de Galeria: Guia de Campo. Rede de sementes do Cerrado, Brasília.
- Tidon, R., 2006. Relationships between drosophilids (Diptera, Drosophilidae) and the environment in two contrasting tropical vegetations. Biol. J. Linn. Soc. Lond. 87, 233-247.
- Tidon, R., Leite, D.F., Leão, B.F.D., 2003. Impact of the colonisation of *Zaprionus* (Diptera, Drosophilidae) in different ecosystems of the Neotropical Region: 2 years after the invasion. Biol. Conserv. 112, 299-305.
- Valadão, H., Hay, J.D.V., Tidon, R., 2010. Temporal dynamics and resource availability for drosophilid fruit flies (Insecta, Diptera) in a gallery forest in the Brazilian Savanna. Int. J. Ecol. 2010, Article ID 152437, 7 p.
- Vilela, C.R., Bächli, G., 1990. Taxonomic studies on Neotropical species of seven genera of Drosophilidae (Diptera). Mitt. Schweiz. Entomol. Ges. 63, 1-332.
- Wolda, H., 1978. Seasonal fluctuations in rainfall, food and abundance of tropical insects. J. Anim. Ecol. 47, 369-381.
- Wolda, H., 1988. Insect seasonality Why. Annu. Rev. Ecol. Evol. Syst. 19, 1-18.
- Worman, C.O'D., Chapman, C.A., 2005. Seasonal variation in the quality of a tropical ripe fruit and the response of three frugivores. J. Trop. Ecol. 21, 689-697.