



# Mirabegron and Anticholinergics in the Treatment of Overactive Bladder Syndrome: A Meta-analysis

## Mirabegron e anticolinérgicos no tratamento da síndrome da bexiga hiperativa: metanálise

Luisa Gracio Ferreira Sartori<sup>1</sup> Bruno Monteiro Nunes<sup>2</sup> Daniela Farah<sup>3,4</sup> Leticia Maria de Oliveira<sup>4</sup> Claudia Cristina Takano Novoa<sup>4</sup> Marair Gracio Ferreira Sartori<sup>4</sup> Marcelo Cunio Machado Fonseca<sup>3,4</sup>

Rev Bras Ginecol Obstet 2023;45(6):337-346.

Address for correspondence Marair Gracio Ferreira Sartori, Rua Napoleão de Barros, 608, 04024-002, Vila Clementino, São Paulo, SP, Brazil (e-mail: marair.sartori@unifesp.br).

#### **Abstract**

**Objective** To compare the use of mirabegron with anticholinergics drugs for the treatment of overactive bladder (OB).

**Data Source** Systematic searches were conducted in EMBASE, PUBMED, Cochrane, and LILACS databases from inception to September 2021. We included RCTs, women with clinically proven OB symptoms, studies that compared mirabegron to antimuscarinic drugs, and that evaluated the efficacy, safety or adherence.

**Data Collection** RevMan 5.4 was used to combine results across studies. We derived risk ratios (RRs) and mean differences with 95% CIs using a random-effects meta-analytic model. Cochrane Collaboration Tool and GRADE was applied for risk of bias and quality of the evidence.

**Data Synthesis** We included 14 studies with a total of 10,774 patients. Fewer total adverse events was reported in mirabegron group than in antimuscarinics group [RR 0.93 (0.89–0.98)]. The risk of gastrointestinal tract disorders and dry mouth were lower with mirabegron [RR 0,58 (0.48–0.68); 9375 patients; RR 0.44 (0.35–0.56), 9375 patients, respectively]. No difference was reported between mirabegron and antimuscarinics drugs for efficacy. The adherence to treatment was 87.7% in both groups [RR 0.99 (0.98–1.00)].

**Conclusion** Mirabegron and antimuscarinics have comparable efficacy and adherence rates; however, mirabegron showed fewer total and isolated adverse events.

#### **Palavras-chave**

- ➤ antimuscarínicos
- metanálise
- mirabegrom
- ► bexiga hiperativa

received July 11, 2022 accepted December 19, 2022 DOI https://doi.org/ 10.1055/s-0043-1770093. ISSN 0100-7203.  $\ensuremath{\mathbb{G}}$  2023. Federação Brasileira de Ginecologia e Obstetrícia. All rights reserved.

This is an open access article published by Thieme under the terms of the Creative Commons Attribution License, permitting unrestricted use, distribution, and reproduction so long as the original work is properly cited. (https://creativecommons.org/licenses/by/4.0/)
Thieme Revinter Publicações Ltda., Rua do Matoso 170, Rio de Janeiro, RJ, CEP 20270-135, Brazil

<sup>&</sup>lt;sup>1</sup> Faculdade de Ciências Medicas da Santa Casa de São Paulo, São Paulo, SP, Brazil

<sup>&</sup>lt;sup>2</sup>Faculdade de Medicina de Marilia, São Paulo, Marília, SP, Brazil

<sup>&</sup>lt;sup>3</sup> Department of Gynecology, Health Technologies Assessment Center, Universidade Federal de São Paulo, São Paulo, Brazil

<sup>&</sup>lt;sup>4</sup>Department of Gynecology, Escola Paulista de Medicina, Universidade Federal de São Paulo, São Paulo, SP. Brazil

#### Resumo

**Objetivo** Comparar o uso de mirabegrom com anticolinérgicos para o tratamento da bexiga hiperativa (BH).

Fonte de Dados Buscas sistemáticas foram realizadas nas bases de dados EMBASE, PUBMED, Cochrane e LILACS desde o início até setembro de 2021. Incluímos ECR, mulheres com sintomas de BH clinicamente comprovados, estudos que compararam mirabegrom a medicamentos antimuscarínicos e avaliaram a eficácia, segurança ou adesão.

**Coleta de Dados** RevMan 5.4 foi usado para combinar os resultados entre os estudos. Derivamos razões de risco (RRs) e diferenças médias com intervalo de confiança (IC) de 95% usando um modelo meta-analítico de efeitos aleatórios. Cochrane Collaboration Tool e GRADE foi aplicado para risco de viés e qualidade da evidência.

Síntese dos Dados Foram incluídos 14 estudos com um total de 10.774 pacientes. Menos eventos adversos totais foram relatados no grupo mirabegrom do que no grupo antimuscarínicos [RR: 0,93 (0,89–0,98)]. O risco de distúrbios do trato gastrointestinal e boca seca foram menores com mirabegrom [RR: 0,58 (0,48–0,68); 9.375 pacientes; RR: 0,44 (0,35–0,56), 9.375 pacientes, respectivamente]. Nenhuma diferença foi relatada entre mirabegrom e drogas antimuscarínicos para eficácia. A adesão ao tratamento foi de 87,7% em ambos os grupos [RR: 0,99 (0,98–1,00)].

**Conclusão** Mirabegrom e antimuscarínicos têm eficácia e taxas de adesão comparáveis, porém o mirabegrom apresentou menos eventos adversos totais e isolados.

## Keywords

- ► antimuscarinics
- ▶ meta-analysis
- mirabegron
- ► overactive bladder

#### Introduction

Overactive bladder is a syndrome characterized by urinary urgency, increased daytime urinary frequency, nocturia, with or without urge urinary incontinence, and no evidence of infection or other proven diseases.<sup>1</sup> It is a condition that impairs patients' quality of life by causing depression, anxiety, frustration, low self-esteem, and social isolation.<sup>2</sup>

The economic impact of overactive bladder is exceptionally high, taking into account both the diagnosis and treatment of the disease, as well as the consequences of the disease, and it tends to increase due to longer life expectancy, as overactive bladder has a higher prevalence with increasing age.<sup>3,4</sup>

Overactive bladder treatment can be pharmacological or non-pharmacological. Behavioral and educational treatments are examples of non-pharmacological treatments. Behavioral and educational interventions, such as limiting the intake of bladder irritants like caffeine and alcohol, bladder training, and urgency suppression techniques like pelvic floor muscle exercises, should be included in the therapeutic plan and offered at the outset. These interventions can be used in conjunction with pharmacological treatment, effective in most overactive bladder patients and are the first line of treatment.<sup>5</sup> In case of treatment failure, another possibility would be botulinic toxin or neuromodulation.<sup>5</sup>

Some drugs are both safe and effective in the treatment of overactive bladder. Anticholinergic drugs increase bladder capacity by lowering detrusor muscle tone during the filling phase.<sup>6</sup> Among the anticholinergic drugs mentioned are oxybutynin, tolterodine, darifenacin, and solifenacin. Anticholinergic drugs block and inhibit muscarinic receptors located not only on the bladder. That may lead to adverse events such as

dry mouth and constipation and lead to loss of follow up. Anticholinergic drugs can also penetrate the blood-brain barrier and affect cognition, especially in the elderly.

Another class of drugs used to treat overactive bladder is  $\beta$ -3-adrenergic agonists, which directly inhibit afferent nerve activation through the activation of  $\beta$  type adrenergic receptors at the bladder, causing vesical relaxation. This class of drug has less adverse effects on the salivary glands, therefore, less symptoms such as dry mouth or cognition dysfunction. Mirabegron is a  $\beta$ -3-adrenergic drug that is an alternative to anticholinergic medications.

There is disagreement about the efficacy, tolerability, safety, and adherence to anticholinergic drugs and mirabegron treatment. As a result, comparing these classes of medications in the treatment of overactive bladder is critical.

The goal of this study was to conduct a systematic review followed by a meta-analysis of the efficacy, safety, and adherence to treatment with  $\beta$ -3-adrenergic drugs versus anticholinergics for overactive bladder in women, using evidence from randomized controlled clinical trials.

#### **Methods**

The systematic review and meta-analysis were performed following the Preferred Reporting Items for Systematic Reviews and Meta-Analyses (PRISMA) recommendations. PROSPERO was used to register the study protocol (CRD42019135355).

The EMBASE, Medline (PUBMED), Cochrane, and LILACS databases were used to find the studies. The search included all articles published from inception until October 2022. "Overactive Bladder," "Overactive Detrusor Function," "Overactive

Urinary Bladder," "Overactive Detrusor," "Mirabegron," "Oxybutynin," "Solifenacin," "Tolterodine," "Darifenacin" were the keywords used in the search strategy. The full search strategy can be found in supplementary material (SM) 1.

Two different reviewers analyzed the articles found by the search strategy based on the title and abstract, and the publications that met the eligibility criteria were then thoroughly reviewed. The included studies met the following criteria: (1) randomized controlled trial, (2) study with women over the age of 18 with clinically proven overactive bladder symptoms, (3) mirabegron versus antimuscarinics comparative studies (oxybutynin, darifenacin, tolterodine, or solifenacin). This review only included complete published studies in either Spanish, Italian, French, Portuguese or English language.

We did not include articles that only evaluated men or children, pregnant women, or did not assess the selected outcomes. There was no set minimum or maximum follow-up time for this meta-analysis. We excluded duplicate publications, conference proceedings abstracts, case studies, letters to the editor, review articles, editorials, comments, and animal studies. The outcomes of interest were efficacy, safety, and adherence. The drugs' efficacy was determined by the reduction in the number of urinations, episodes of urge incontinence, urgency, and incontinence within 24 hours (unspecified urinary losses). The total number of adverse events reported by patients and the most relevant adverse events assessed separately, such as gastrointestinal tract disorders (constipation, diarrhea, dys-

pepsia, nausea, dry mouth), nervous system disorders (headache, dizziness, drowsiness, blurred vision), and others (nasopharyngitis, urinary retention, urinary tract infection, cardiac conditions, hypertension), evaluated the safety outcome. Cardiac disorders included atrial fibrillation, tachycardia, palpitation, supraventricular extrasystole, atrial flutter, extrasystole, QT interval prolongation, arrhythmias, tachyarrhythmia, left bundle branch block, sinus arrhythmia, and cardiac arrhythmia. Based on the number of patients who reported them, all adverse events were expressed as a percentage of the total number of patients enrolled in the study.

The adherence outcome was calculated by dividing the total number of patients who completed the study by the total number of patients who participated in the study. The risk of bias of individual studies was assessed using the Cochrane Collaboration Tool (RoB-1) for RCTs and the certainty of the evidence was assessed by the Grading of Recommendations, Assessment, Development, and Evaluations (GRADE).

Reviewers extracted data from the studies using a standardized form using Excel®. The Cochrane Collaboration Review Manager statistical software (Review Manager version 5.4.1) combined results from the various studies and applied the random effects meta-analytic model using the inverse variance method in all calculations. The outcomes of categorical variables were expressed as a risk ratio (RR) and the outcomes of continuous variables as a mean difference (MD), both with 95% confidence intervals (CI). The Q

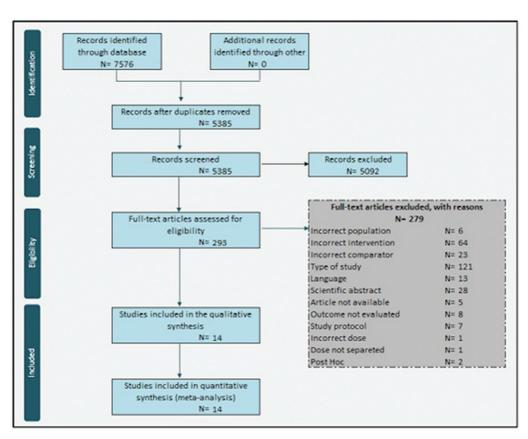


Fig. 1 PRISMA Flowchart.

Chart 1 Essential characteristics of the included studies

Author, year	Country	Intervention group	Comparator group	Number of patients in the intervention group	of pa- n the ntion	Number of p atients in the comparator group	Percentage of women ir intervention group	Percentage of women in the intervention group	Percentage of women in the comparator group	Age of patients in the intervention group (years), mean (SD)	nts in the group (SD)	Age of patients in the comparator group (years),
				MIRA 25mg	MIRA 50mg		MIRA 25mg	MIRA 50mg		MIRA 25mg	MIRA 50mg	mean (SD)
Chapple et al. $(2013)^8$	Multicentric	MIRA 25 e 50mg	TOL ER 4mg	167	167	85	%88	89.2%	81.2%	57,2 (12,1)	56,9 (12,5)	56,6 (12,8)
Chapple et al. (2013) <sup>9</sup>	Multicentric	MIRA 50mg	TOL ER 4mg	N A	812	812	ΑN	74.1%	73.9%	NA	59.2 (12.6)	59.6 (12.5)
Khullar et al. (2013) <sup>10</sup>	Multicentric	MIRA 50mg	TOL ER 4mg	N A	493	495	Ϋ́	72.4%	72.9%	NA	59.1 (12.3)	59.1 (12.9)
Yamaguchi et al. (2014) <sup>11</sup>	Multicentric	MIRA 50mg	TOL ER 4mg	N A	369	368	Ϋ́	84.3%	82.6%	NA	58.3 (13.9)	58.3 (13.7)
Abrams et al. (2015) <sup>12</sup>	Multicentric	MIRA 25 e 50mg	SOL 2.5mg, 5mg e 10mg	77	78	313	67.5%	%29.99	66.1%	55.2 (14.5)	53.4 (14.0)	54,88 (13,9)
Batista et al. (2015) <sup>13</sup>	Multicentric	MIRA 50mg	SOL 5mg	N A	936	934	ΑN	76.1%	75.9%	NA	56.7 (14.3)	57.4 (13.6)
Kuo et al. (2015) <sup>14</sup>	Multicentric	MIRA 50mg	TOL ER 4mg	N A	338	333	Ϋ́	67.5%	64%	NA	54.3 (14.2)	53.9 (14.5)
Kuo et al. (2015) <sup>15</sup>	Multicentric	MIRA 50mg	TOL ER 4mg	N A	92	74	Ϋ́	61.8%	59.5%	NA	59.0 (15.1)	56.4 (15.8)
Vecchioli Scaldazza and Morosetti (2016) <sup>16</sup>	Italy	MIRA 50mg	SOL 5mg	Υ <sub>N</sub>	31	29	ΑN	100%	100%	ΝΑ	56 (6.25)	58 (7.0)
Herschorn et al. (2017) <sup>17</sup>	Multicentric	MIRA 25 e 50mg	SOL 5mg	423	422	423	77.3%	76.5%	78.3%	56.9 (13.6)	56.7 (13.3)	58.2 (12.8)
Hsiao et al. (2018) <sup>18</sup>	Multicentric	MIRA 50mg	TOL ER 4mg	N A	12	12	N A	100%	100%	NA	53 (3.5)	48,75 (2.6)
Gratzke et al. (2018) <sup>19</sup>	Multicentric	MIRA 50mg	SOL 5mg	N A	302	299	N A	%62	81%	NA	61 (10.7)	60 (11.2)
Staskin et al. (2018) <sup>20</sup>	Multicentric	MIRA 25mg	TOL ER 4mg	316	ΑN	310	73.4%	Ν Α	75.2%	53.4 (13.9)	NA	53.2 (13.7)
White et al. (2018) <sup>21</sup>	Multicentric	MIRA 25 e 50mg	SOL 5mg	423	422	423	77,3%	76,5%	78,3%	56,9	56,7	58,2

Abbreviations: MIRA, Mirabegron; NA, Not available; SOL, Solifenacin; SD, Standard deviation; TOL, Tolterodine.

test (X<sup>2</sup> test) and the I<sup>2</sup> test were used to assess heterogeneity. Subgroup analysis was performed by mirabegron dosage, 25 mg and 50 mg. Publication bias was assessed using Begg's funnel plot in RevMan version 5.4.1, where each OR point estimate was plotted against its corresponding standard errors (SE) on a logarithmic scale.

#### Results

Initially, 7,698 studies were found, with 2,207 of them being duplicates, leaving 5,491 articles to be assessed by titles and abstracts. After reviewing, there were 293 studies to be evaluated for a full-text review. This meta-analysis included 14 studies with a total of 10,774 patients (**Fig. 1**).<sup>8-21</sup> **Chart 1** describes the main characteristics of the included studies. A total of 6 studies with 5,535 patients, compared mirabegron (25-50mg) to solifenacin (2.5mg-5mg-10mg)<sup>12,13,16,17,19,21</sup> and 8 studies with 5,239 patients, compared mirabegron (25-50mg) to tolterodine ER  $4mg.^{8-11,14,15,18,20}$  There were no studies that compared mirabegron to oxybutynin or darifenacin.

According to the Cochrane collaboration tool (RoB-1), the overall risk of bias of the included studies was low. Majority

of the studies had a high risk of bias for "other sources of bias." The GRADE considered most outcomes evaluated to be low quality of evidence. There was no asymmetry in Begg's funnel-plot for any outcome evaluated, therefore no publication bias was found. There were no differences between the use of mirabegron compared with antimuscarinics concerning efficacy outcomes (-Table 1).

Nine studies evaluated the decrease in the number of urinations every 24 hours which included 8,192 patients [MD: -0.00 (-0.16 to 0.16);  $I^2 = 47\%$ ] ( $\succ$  Fig. 2A).  $^{9-13,15,17,19,20}$ Seven studies with 4,187 patients evaluated the reduction in urge incontinence episodes [MD:  $0.08 (-0.02 \text{ to } 0.17); I^2 = 0\%$ ] (**Fig. 2B**). 9,11–13,15,17,20 Eight studies with a total of 7,582 patients assessed the urgency outcome [MD: 0.04 (-0.10 to 0.19);  $I^2 = 0\%$ ] (**Fig. 2C**). 9-13,15,17,20 Nine studies analyzed 5,285 patients with unspecified urinary losses [MD: 0.04 (-0.10 to 0.19);  $I^2 = 0\%$ ] (**Fig. 2D**).  $9^{-13,15,17,19,20}$ 

Corrigir as citações dos autores no interior da ►Figura 2 como indicado abaixo:

Eleven studies looked at drug side effects.<sup>8–14,16,17,19,20</sup> In terms of total adverse events, patients treated with mirabegron had fewer adverse events than patients treated with antimus carinics [RR: 0.93 (0.89–0.98);  $I^2 = 7\%$ ; 9,455

**Table 1** Results according to the outcomes of interest

		Number of included studies	Number of patients evaluated		Estimated Effect (95% CI)	GRADE	Hete	
			Mirabegron	Antimuscarinics	•		l <sup>2</sup>	Р
Efficacy	Number of urinations/24h	9	4232	3960	MD: -0.00 (-0.16 to 0.16)	Low	47%	0.04
Safety	Urge incontinence episodes/ 24h	7	2281	1906	MD: 0.08 (-0.02 to 0.17)	Low	0%	0.95
	Emergency episodes/24h	8	3926	3656	MD: 0.04 (-0.10 to 0.19)	Low	0%	0.55
	Episodes of urine leakage/24h	9	2808	2477	MD: 0.06 (-0.09 to 0.20)	Low	34%	0.13
	Total Side Effects	11	1879/4979 (37.7%)	1898/4476 (42.4%)	RR: 0.93 (0.89 to 0.98)	Low	7%	0.38
	Gastrointestinal tract disorders (general)	10	340/4939 (6.9%)	556/4436 (12.5%)	RR: 0.58 (0.48 to 0.68)	Low	31%	0.14
	Dry mouth	10	180/4939 (3.6%)	400/4436 (9.0%)	RR: 0.44 (0.35 to 0.56)	Low	34%	0.11
	Constipation	10	120/4939 (2.4%)	119/4436 (2.7%)	RR: 0.95 (0.73 to 1.22)	Low	0%	0.97
	Diarrhea	2	18/1117 (1.6%)	20/1115 (1.8%)	RR: 0.90 (0.48 to 1.69)	Low	0%	0.78
	Dyspepsia	4	10/2265 (0.4%)	14/1755 (0.8%)	RR: 0.74 (0.32 to 1.72)	Very Low	0%	0.97
	Nausea	2	10/648 (1.5%)	9/410 (2.2%)	RR: 0.76 (0.30 to 1.89)	Low	0%	0.91
	CNS disorders (general)	9	217/4560 (4.8%)	172/4061 (4.2%)	RR: 1,14 (0.93 to 1.39)	Low	0%	0.81
	Headache	7	117/3349 (3.5%)	93/3267 (2.8%)	RR: 1.22 (0.93 to 1.61)	Low	0%	0.91
	Dizziness	5	38/1967 (1.9%)	34/1884 (1.8%)	RR: 1.00 (0.61 to 1.62)	Low	0%	0.55
	Somnolence	3	44/1469 (3.0%)	30/1051 (2.9%)	RR: 1.03 (0.58 to 1.82)	Low	28%	0.25
	Visual blur	4	20/2255 (0.9%)	18/1995 (0.9%)	RR: 1.12 (0.60 to 2.08)	Low	0%	0.69
	Nasopharyngitis	5	81/2131 (3.8%)	76/2292 (3.3%)	RR: 1.18 (0.87 to 1.61)	Low	0%	0.96
	Urinary retention	5	4/3217 (0.1%)	10/2797 (0.4%)	RR: 0.41 (0.14 to 1.26)	Low	0%	0.77
	Urinary tract infection	7	165/3795 (4.3%)	183/3605 (5.1%)	RR: 0.87 (0.70 to 1.07)	Low	0%	0.97
	Cardiac disorders	10	147/4939 (3.0%)	142/4436 (3.2%)	RR: 1.00 (0.74 to 1.35)	Low	18%	0.26
	Hypertension	9	175/4610 (3.8%)	202/4351 (4.6%)	RR: 0.93 (0.76 to 1.13)	Low	0%	0.50
Adherence		11	4175/4762 (87.7%)	3549/4046 (87.7%)	RR: 0.99 (0.98 to 1.00)	Low	2%	0.43

Abbreviations: CI, Confidence interval; CNS, Central nervous system; MD, Mean difference; RR, Risk ratio.

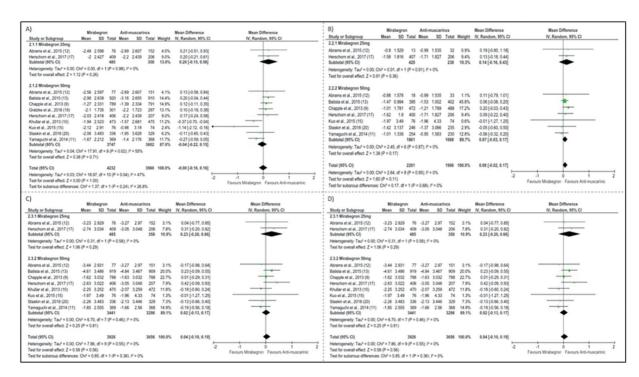


Fig. 2 Forest plots showing efficacy outcome: (A) Number of urinations every 24h, (B) Urge incontinence episodes, (C) Urgency; D: Urinary leakage episodes.

patients] (**Fig. 3A**). Ten studies with 9,375 patients, examined the number of patients with gastrointestinal tract disorders which was lower with the use of mirabegron [RR: 0.58 (0.48–0.68);  $I^2 = 31\%$ ] (**Fig. 3B**).  $^{8-14,17,19,20}$  Patients taking mirabegron had a lower incidence of dry mouth [RR: 0.44 (0.35–0.56);  $I^2 = 34\%$ ; 9,375 patients] (**Fig. 3C**). However, when the reviewers examined only the studies with the 25mg dose of mirabegron, these differences were not found (**Fable 1**).

Corrigir as citações dos autores no interior da **Figura 3** como indicado abaixo:

When the reviewers compared other adverse events such as constipation, diarrhea, dyspepsia, and nausea separately, there was no difference between the two drugs evaluated (ightharpoonup Table 1). There were no differences in adverse events on the central nervous system or elsewhere between patients taking mirabegron or anticholinergics (ightharpoonup Table 1). Eleven articles involving 8,808 patients investigated patient's treatment adherence.  $ightharpoonup^{8-14,16-20}$  There was no difference in the treatment of overactive bladder between patients who used mirabegron and those who used antimuscarinics [RR: 0.99 (0.98–1.00);  $ightharpoonup^{2}$  2%] ( $ightharpoonup^{8}$  Fig. 4). A total of 87.7% of the patients in both groups completed the proposed treatments.

Corrigir as citações dos autores no interior da **Figura 4** como indicado abaixo:

#### **Discussion**

Overactive bladder syndrome is a clinical condition that decreases the quality of life.<sup>2</sup> After behavioral or physical therapy measures, drug treatment is considered the second

line of treatment. Anticholinergics and, more recently,  $\beta$ -3-adrenergic drugs are the most commonly used classes of drugs in the treatment of overactive bladder.<sup>5</sup> Adherence to drug treatment, on the other hand, can be reduced due to side effects, ineffectiveness, or even the cost of medications.<sup>22,23</sup>

Anticholinergic treatment is estimated to be discontinued in 4% to 31% of patients after 12 weeks, primarily due to adverse events. Its effect on dry mouth and constipation as a cause of treatment discontinuation is well documented.<sup>7,24</sup>

Other anticholinergics, such as solifenacin, darifenacin, and tolterodine, have been developed to reduce side effects while improving adherence and therapeutic outcomes. One of the most commonly used drugs in treating overactive bladder in Brazil is oxybutynin, which has satisfactory efficacy results but has adverse events limiting its use, especially in older people, particularly compromising cognition. In this review, no difference was found between mirabegron and anticholinergic drugs when it comes to adverse effects in the central nervous system, such as cognition dysfunction. These symptoms are more frequent in older patients in chronic use of anticholinergics. In this present review, the average follow-up of the studies was 14 weeks, which might be insufficient to analyze cognitive impairment.

Mirabegron, a  $\beta$ -3 adrenergic receptor agonist, was recently approved to treat overactive bladder, making it an alternative to anticholinergic drugs. This medication acts directly on the detrusor muscle by activating  $\beta$ -3 adrenergic receptors and indirectly on the parasympathetic nerves. <sup>26</sup>

There is some debate over which of these would be the best class of drugs to use in the treatment of overactive bladder. As a result, the goal of this meta-analysis was to

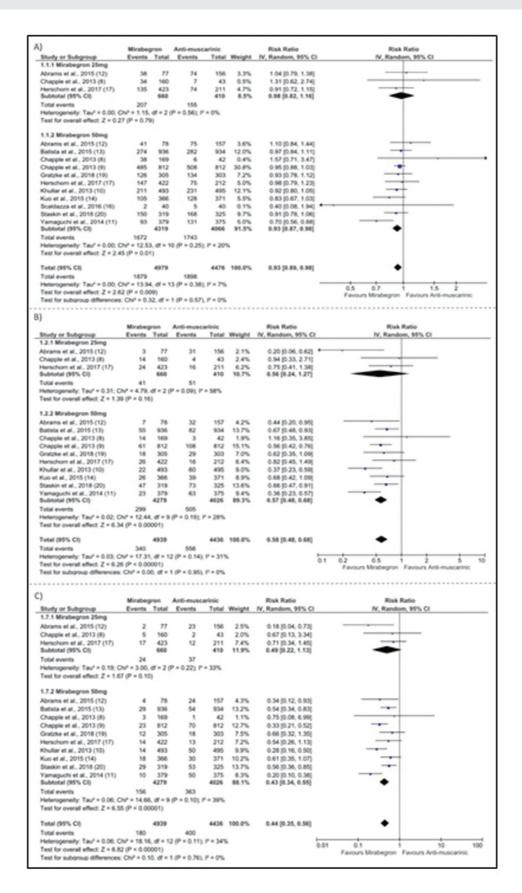


Fig. 3 Forrest plots showing safety outcomes. (A) Total number of side effects; (B) Gastrointestinal side effects; (C) Presence of dry mouth.

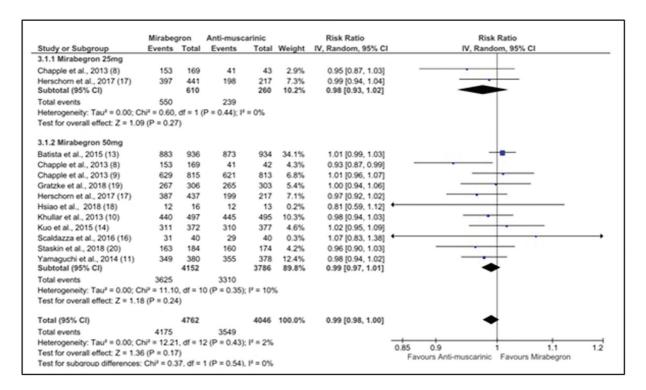


Fig. 4 Forest plot showing adherence outcome.

determine which class of medication is more effective, safe, and has the highest adherence for the treatment of women with overactive bladder.

This meta-analysis demonstrated that mirabegron causes less dry mouth than antimuscarinics, as several authors observed.<sup>25,27,28</sup>

Furthermore, because anticholinergics cross the blood-brain barrier, their use in elderly patients should be cautious. On the other hand, mirabegron is safer in terms of central nervous system side effects. However, this meta-analysis showed no difference between adverse events on the central nervous system, such as dizziness, headache, and somnolence, the only ones described in the studies. This finding could be due to a failure to adequately assess cognitive symptoms, as well as, a failure to differentiate adverse events by age group in the studies examined.

Although the meta-analysis discovered that mirabegron and antimuscarinics have comparable efficacy and adherence rates, mirabegron was safer in terms of total side effects as well as side effects such as general gastrointestinal disorders and dry mouth.

This systematic review's strength was that it only included randomized studies that compared mirabegron to other anticholinergics. The main flaw was that the reviewers found no studies that only looked at women. Studies that did not include adult women were excluded from this meta-analysis to reduce this bias. However, studies that included men did not present outcomes based on patient gender, nor did they report gender inclusion percentages. Furthermore, the articles included in this meta-analysis were deemed low quality because some of the authors had commercial ties to pharmaceutical companies that produced the analyzed

drugs. This is a crucial bias to consider, in our opinion. Adherence outcome also has important limitation in the interpretation due to different treatment duration between studies, which ranged from 12 weeks to 18 weeks.

A recent meta-analysis reported that treatment adherence rates vary depending on age, gender, medication type, and the study's year.<sup>30</sup> We believe that studies should be conducted based on the gender of the patients because the causes of overactive bladder and therapeutic responses may differ depending on the patient's hormonal state.

No articles compared mirabegron to oxybutynin, one of the most commonly used drugs in Brazil to treat overactive bladder. However, several studies show that solifenacin and tolterodine outperform oxybutynin, particularly in terms of adverse events.<sup>31–33</sup> As a result, it is reasonable to believe that mirabegron beats oxybutynin in this regard.

#### Conclusion

As a result, the current meta-analysis observed that while mirabegron and antimuscarinics have comparable efficacy and adherence rates, mirabegron has fewer total and isolated side effects to treat women with overactive bladder. Studies focusing solely on women could shed lighter in the efficacy, safety, and adherence of medications in this population.

#### Conflicts to Interest

The authors have no conflicts of interest to declare.

### Acknowledgments

We thank all collaborators for their support and help in carrying out this study and FAPESP for funding this work. This work was funded by Fundação de Amparo à Pesquisa do Estado de São Paulo (FAPESP - 2019/15039-6).

#### References

- 1 Abrams P, Cardozo L, Fall M, et al; Standardisation Sub-Committee of the International Continence Society. The standardisation of terminology in lower urinary tract function: report from the standardisation sub-committee of the International Continence Society. Urology. 2003;61(01):37-49. Doi: 10.1016/s0090-4295 (02)02243-4
- 2 Stewart WF, Van Rooyen JB, Cundiff GW, et al. Prevalence and burden of overactive bladder in the United States. World J Urol. 2003;20(06):327-336. Doi: 10.1007/s00345-002-0301-4
- 3 Powell LC, Szabo SM, Walker D, Gooch K. The economic burden of overactive bladder in the United States: A systematic literature review. Neurourol Urodyn. 2018;37(04):1241-1249. Doi: 10.1002/nau.23477
- 4 Soler R, Averbeck MA, Koyama MAH, Gomes CM. Impact of LUTS on treatment-related behaviors and quality of life: A populationbased study in Brazil. Neurourol Urodyn. 2019;38(06):1579--1587. Doi: 10.1002/nau.24004
- 5 Lightner DJ, Gomelsky A, Souter L, Vasavada SP. Diagnosis and treatment of overactive bladder (non-neurogenic) in adults: AUA/SUFU Guideline Amendment 2019. J Urol. 2019;202(03): 558-563. Doi: 10.1097/JU.0000000000000000
- 6 Arruda RM, Castro RA, Sousa GC, Sartori MG, Baracat EC, Girão MJ. Prospective randomized comparison of oxybutynin, functional electrostimulation, and pelvic floor training for treatment of detrusor overactivity in women. Int Urogynecol J Pelvic Floor Dysfunct. 2008;19(08):1055-1061. Doi: 10.1007/s00192-008-0586-v
- 7 Chapple CR, Siddiqui E. Mirabegron for the treatment of overactive bladder: a review of efficacy, safety and tolerability with a focus on male, elderly and antimuscarinic poor-responder populations, and patients with OAB in Asia. Expert Rev Clin Pharmacol. 2017;10(02): 131-151. Doi: 10.1080/17512433.2017.1275570
- 8 Chapple CR, Dvorak V, Radziszewski P, et al; Dragon Investigator Group. A phase II dose-ranging study of mirabegron in patients with overactive bladder. Int Urogynecol J Pelvic Floor Dysfunct. 2013;24(09):1447-1458. Doi: 10.1007/s00192-013-
- 9 Chapple CR, Kaplan SA, Mitcheson D, et al. Randomized doubleblind, active-controlled phase 3 study to assess 12-month safety and efficacy of mirabegron, a  $\beta(3)$ -adrenoceptor agonist, in overactive bladder. Eur Urol. 2013;63(02):296-305. Doi: 10.1016/ j.eururo.2012.10.048
- 10 Khullar V, Amarenco G, Angulo JC, et al. Efficacy and tolerability of mirabegron, a  $\beta(3)$ -adrenoceptor agonist, in patients with overactive bladder: results from a randomised European-Australian phase 3 trial. Eur Urol. 2013;63(02):283-295. Doi: 10.1016/j. eururo.2012.10.016
- 11 Yamaguchi O, Marui E, Kakizaki H, et al. Phase III, randomised, double-blind, placebo-controlled study of the β3-adrenoceptor agonist mirabegron, 50 mg once daily, in Japanese patients with overactive bladder. BJU Int. 2014;113(06):951-960. Doi: 10.1111/
- 12 Abrams P, Kelleher C, Staskin D, et al. Combination treatment with mirabegron and solifenacin in patients with overactive bladder: efficacy and safety results from a randomised, double-blind, dose-ranging, phase 2 study (Symphony). Eur Urol. 2015;67 (03):577-588. Doi: 10.1016/j.eururo.2014.02.012
- 13 Batista JE, Kölbl H, Herschorn S, et al; BEYOND study group. The efficacy and safety of mirabegron compared with solifenacin in overactive bladder patients dissatisfied with previous antimuscarinic treatment due to lack of efficacy: results of a noninferiority, randomized, phase IIIb trial. Ther Adv Urol. 2015;7(04): 167-179. Doi: 10.1177/1756287215589250

- 14 Kuo HC, Lee KS, Na Y, et al. Results of a randomized, double-blind, parallel-group, placebo- and active-controlled, multicenter study of mirabegron, a β3-adrenoceptor agonist, in patients with overactive bladder in Asia. Neurourol Urodyn. 2015;34(07):685-692. Doi: 10.1002/nau.22645
- 15 Kuo HC, Lin HH, Yu HJ, Cheng CL, Hung MJ, Lin AT. Results of a randomized, double-blind, placebo-controlled study of mirabegron in a Taiwanese population with overactive bladder and comparison with other clinical trials. Urol Sci. 2015;26(01): 41-48. Doi: 10.1016/j.urols.2014.12.010
- 16 Vecchioli Scaldazza C, Morosetti C. Comparison of therapeutic efficacy and urodynamic findings of solifenacin succinate versus mirabegron in women with overactive bladder syndrome: results of a randomized controlled study. Urol Int. 2016;97(03):325-329. Doi: 10.1159/000445808
- 17 Herschorn S, Chapple CR, Abrams P, et al. Efficacy and safety of combinations of mirabegron and solifenacin compared with monotherapy and placebo in patients with overactive bladder (SYNERGY study). BJU Int. 2017;120(04):562-575. Doi: 10.1111/ bju.13882
- 18 Hsiao SM, Chang TC, Chen CH, Wu WY, Lin HH. Comparisons of the clinical outcomes and urodynamic effects of mirabegron versus tolterodine treatment for female overactive bladder syndrome: a subgroup analysis of a controlled, randomised, prospective study. Low Urin Tract Symptoms. 2018;10(03):215-220. Doi: 10.1111/ luts.12167
- 19 Gratzke C, van Maanen R, Chapple C, et al. Long-term safety and efficacy of mirabegron and solifenacin in combination compared with monotherapy in patients with overactive bladder: a randomised, multicentre phase 3 study (SYNERGY II). Eur Urol. 2018;74(04):501–509. Doi: 10.1016/j.eururo.2018. 05.005
- 20 Staskin D, Herschorn S, Fialkov J, Tu LM, Walsh T, Schermer CR. A prospective, double-blind, randomized, two-period crossover, multicenter study to evaluate tolerability and patient preference between mirabegron and tolterodine in patients with overactive bladder (PREFER study). Int Urogynecol J Pelvic Floor Dysfunct. 2018;29(02):273-283. Doi: 10.1007/s00192-017-3377-5
- 21 White WB, Chapple C, Gratzke C, et al. Cardiovascular safety of the  $\beta_3$  -adrenoceptor agonist mirabegron and the antimuscarinic agent solifenacin in the SYNERGY trial. J Clin Pharmacol. 2018; 58(08):1084-1091. Doi: 10.1002/jcph.1107
- 22 Dhaliwal P, Wagg A. Overactive bladder: strategies to ensure treatment compliance and adherence. Clin Interv Aging. 2016; 11:755-760. Doi: 10.2147/CIA.S69636
- 23 Wagg A, Compion G, Fahey A, Siddiqui E. Persistence with prescribed antimuscarinic therapy for overactive bladder: a UK experience. BJU Int. 2012;110(11):1767-1774. Doi: 10.1111/ j.1464-410X.2012.11023.x
- 24 Sexton CC, Notte SM, Maroulis C, et al. Persistence and adherence in the treatment of overactive bladder syndrome with anticholinergic therapy: a systematic review of the literature. Int I Clin Pract. 2011;65(05):567-585. Doi: 10.1111/j.1742-1241.2010. 02626.x
- 25 Hsu FC, Weeks CE, Selph SS, Blazina I, Holmes RS, McDonagh MS. Updating the evidence on drugs to treat overactive bladder: a systematic review. Int Urogynecol J Pelvic Floor Dysfunct. 2019; 30(10):1603-1617. Doi: 10.1007/s00192-019-04022-8
- 26 Gras J. Mirabegron for the treatment of overactive bladder. Drugs Today (Barc). 2012;48(01):25-32. Doi: 10.1358/dot.2012.48.1.
- 27 Lozano-Ortega G, Walker DR, Johnston K, et al. Comparative safety and efficacy of treatments for overactive bladder among older adults: a network meta-analysis. Drugs Aging. 2020;37(11): 801-816. Doi: 10.1007/s40266-020-00792-9
- 28 Carlson KV, Rovner ES, Nair KV, Deal AS, Kristy RM, Schermer CR. Factors associated with improvements in patient-reported outcomes during mirabegron or antimuscarinic treatment of

- overactive bladder syndrome: a registry study (PERSPECTIVE). Adv Ther. 2019;36(08):1906–1921. Doi: 10.1007/s12325-019-00994-7
- 29 Herschorn S, Staskin D, Schermer CR, Kristy RM, Wagg A. Safety and tolerability results from the PILLAR Study: a phase IV, double-blind, randomized, placebo-controlled study of mirabegron in patients ≥ 65 years with overactive bladder-wet. Drugs Aging. 2020;37(09):665–676. Doi: 10.1007/s40266-020-00783-w
- 30 Song YS, Lee HY, Park JJ, Kim JH. Persistence and adherence of anticholinergics and beta-3 agonist for the treatment of overactive bladder: systematic review and meta-analysis, and network meta-analysis. J Urol. 2021;205(06):1595–1604. Doi: 10.1097/ JU.0000000000001440
- 31 Herschorn S, Stothers L, Carlson K, et al. Tolerability of 5 mg solifenacin once daily versus 5 mg oxybutynin immediate release 3 times daily: results of the VECTOR trial. J Urol. 2010;183(05): 1892–1898. Doi: 10.1016/j.juro.2010.01.012
- 32 Ito Y, Oyunzul L, Yoshida A, et al. Comparison of muscarinic receptor selectivity of solifenacin and oxybutynin in the bladder and submandibular gland of muscarinic receptor knockout mice. Eur J Pharmacol. 2009;615(1-3):201–206. Doi: 10.1016/j. ejphar.2009.04.068
- 33 Harvey MA, Baker K, Wells GA. Tolterodine versus oxybutynin in the treatment of urge urinary incontinence: a meta-analysis. Am J Obstet Gynecol. 2001;185(01):56-61. Doi: 10.1067/mob. 2001.116371